#### UNITED STATES SECURITIES AND EXCHANGE COMMISSION

WASHINGTON, D.C. 20549

#### FORM 8-K

Current Report Pursuant to Section 13 or 15(d) of The Securities Exchange Act of 1934

April 28, 2016 (Date of Report - Date of Earliest Event Reported)



### First Cash Financial Services, Inc.

(Exact name of registrant as specified in its charter)

Delaware (State or other jurisdiction of incorporation) 0-19133 (Commission File Number) 75-2237318 (IRS Employer Identification No.)

690 East Lamar Blvd., Suite 400, Arlington, Texas 76011 (Address of principal executive offices, including zip code)

 $\begin{tabular}{ll} (817)\ 460-3947 \\ (Registrant's\ telephone\ number,\ including\ area\ code) \\ \end{tabular}$ 

Chec	k the appropriate box below if the Form 8-K filing is intended to simultaneously satisfy the filing obligation of the registrant under any of the following provisions:	
₹	Written communications pursuant to Rule 425 under the Securities Act (17 CFR 230.425)	
	Soliciting material pursuant to Rule 14a-12 under the Exchange Act (17 CFR 240.14a-12)	
	Pre-commencement communications pursuant to Rule 14d-2(b) under the Exchange Act (17 CFR 240.14d-2(b))	
	Pre-commencement communications pursuant to Rule 13e-4(c) under the Exchange Act (17 CFR 240.13e-4(c))	

#### Item 2.02 Results of Operations and Financial Condition.

On April 28, 2016, First Cash Financial Services, Inc. (the "<u>Company</u>" or "<u>First Cash</u>") issued a press release announcing its financial results for the three month period ended March 31, 2016 and the Board of Directors' declaration of a second quarter cash dividend of \$0.125 per common share (the "<u>Earnings Release</u>"). The Earnings Release is attached hereto as Exhibit 99.1 and is incorporated by reference in its entirety into this Item 2.02.

The information provided in this Item 2.02, including the Earnings Release, shall not be deemed "filed" for purposes of Section 18 of the Securities Exchange Act of 1934, as amended, or otherwise subject to the liabilities of that section, nor shall such information be deemed incorporated by reference in any filing under the Securities Act of 1933, as amended, except as shall be expressly set forth by the specific reference in such filing.

#### **Item 8.01 Other Events**

On April 28, 2016, First Cash and Cash America International, Inc., a Texas corporation ("<u>Cash America</u>"), issued a joint press release announcing the execution of an Agreement and Plan of Merger (the "<u>Merger Agreement</u>") entered into among First Cash, Cash America and Frontier Merger Sub, LLC, a Texas limited liability company and a direct wholly owned subsidiary of First Cash, pursuant to which the companies will combine in an all-stock merger of equals. A copy of the joint press release is attached hereto as Exhibit 99.2 and is incorporated herein by reference.

In addition, on April 28, 2016, First Cash and Cash America will hold a joint investor conference call (with simultaneous webcast) to announce the execution of the Merger Agreement. A copy of the investor presentation used on the conference call regarding the proposed transaction is attached hereto as Exhibit 99.3 and is incorporated herein by reference

The information required by Item 1.01, including a copy of the Merger Agreement, will be filed in a separate Current Report on Form 8-K.

#### Forward Looking Statements

This report, and the documents incorporated herein by reference, contain "forward-looking statements" (as defined in the Securities Litigation Reform Act of 1995) regarding, among other things, future events or the future financial performance of First Cash and Cash America. Words such as "anticipate," "expect," "project," "intend," "will," "estimates," "may," "could," "should" and words and terms of similar substance used in connection with any discussion of future plans, actions or events identify forwardlooking statements. The closing of the proposed transaction is subject to the approval of the stockholders of First Cash and Cash America, regulatory approvals and other customary closing conditions. There is no assurance that such conditions will be met or that the proposed transaction will be consummated within the expected time frame, or at all. Forward-looking statements relating to the proposed transaction include, but are not limited to: statements about the benefits of the proposed transaction, including anticipated synergies and cost savings and future financial and operating results; future capital returns to stockholders of the combined company; First Cash's and Cash America's plans, objectives, expectations, projections and intentions; the expected timing of completion of the proposed transaction; and other statements relating to the transaction that are not historical facts. Forward-looking statements are based on information currently available to First Cash and Cash America and involve estimates, expectations and projections. Investors are cautioned that all such forward-looking statements are subject to risks and uncertainties, and important factors could cause actual events or results to differ materially from those indicated by such forward-looking statements. With respect to the proposed transaction, these risks, uncertainties and factors include, but are not limited to: the risk that First Cash or Cash America may be unable to obtain governmental and regulatory approvals required for the transaction, or that required governmental and regulatory approvals may delay the transaction or result in the imposition of conditions that could reduce the anticipated benefits from the proposed transaction or cause the parties to abandon the proposed transaction; the risk that required stockholder approvals may not be obtained; the risks that condition(s) to closing of the transaction may not be satisfied; the length of time necessary to consummate the proposed transaction, which may be longer than anticipated for various reasons; the risk that the businesses will not be integrated successfully; the risk that the cost savings, synergies and growth from the proposed transaction may not be fully realized or may take longer to realize than expected; the diversion of management time on transaction-related issues; the risk that costs associated with the integration of the businesses are higher than anticipated; and litigation risks related to

the transaction. With respect to the businesses of First Cash and/or Cash America, including if the proposed transaction is consummated, these risks, uncertainties and factors include, but are not limited to: the effect of future regulatory or legislative actions on the companies or the industries in which they operate and the effect of compliance with enforcement actions, orders or agreements issued by applicable regulators; the risk that the credit ratings of the combined company or its subsidiaries may be different from what the companies expect and/or risks related to the ability to obtain financing; economic and foreign exchange rate volatility, particularly in Latin American markets; adverse gold market or exchange rate fluctuations; increased competition from banks, credit unions, internet-based lenders, other short-term consumer lenders and other entities offering similar financial services as well as retail businesses that offer products and services offered by First Cash and Cash America; decrease in demand for First Cash's or Cash America's products and services; public perception of First Cash's and Cash America's business practices; changes in the general economic environment, or social or political conditions, that could affect the businesses; the potential impact of the announcement or consummation of the proposed transaction on relationships with customers, suppliers, competitors, management and other employees; risks related to any current or future litigation proceedings; the ability to attract new customers and retain existing customers in the manner anticipated; the ability to hire and retain key personnel; reliance on and integration of information technology systems; ability to protect intellectual property rights; impact of security breaches, cyber-attacks or fraudulent activity on First Cash's or Cash America's reputation; the risks associated with assumptions the parties make in connection with the parties' critical accounting estimates and legal proceedings; and the potential of intern

Additional information concerning other risk factors is also contained in First Cash's and Cash America's most recently filed Annual Reports on Form 10-K, subsequent Quarterly Reports on Form 10-Q, Current Reports on Form 8-K, and other Securities and Exchange Commission ("SEC") filings.

Many of these risks, uncertainties and assumptions are beyond First Cash's or Cash America's ability to control or predict. Because of these risks, uncertainties and assumptions, you should not place undue reliance on these forward-looking statements. Furthermore, forward-looking statements speak only as of the information currently available to the parties on the date they are made, and neither First Cash nor Cash America undertakes any obligation to update publicly or revise any forward-looking statements to reflect events or circumstances that may arise after the date of this report. Neither First Cash nor Cash America gives any assurance (1) that either First Cash or Cash America will achieve its expectations, or (2) concerning any result or the timing thereof. All subsequent written and oral forward-looking statements concerning First Cash, Cash America, the proposed transaction, the combined company or other matters and attributable to First Cash or Cash America or any person acting on their behalf are expressly qualified in their entirety by the cautionary statements above.

#### Additional Information And Where To Find It

This report is for informational purposes only and does not constitute an offer to sell or the solicitation of an offer to buy any securities or a solicitation of any vote or approval with respect to the proposed transaction between First Cash and Cash America or otherwise, nor shall there be any sale, issuance or transfer of securities in any jurisdiction in contravention of applicable law. No offer of securities shall be made except by means of a prospectus meeting the requirements of Section 10 of the Securities Act of 1933, as amended. The proposed transaction between First Cash and Cash America will be submitted to the respective stockholders of First Cash and Cash America for their consideration. First Cash will file with the SEC a registration statement on Form S-4 that will include a joint proxy statement of First Cash and Cash America that also constitutes a prospectus of First Cash. First Cash and Cash America will

deliver the joint proxy statement/prospectus to their respective stockholders as required by applicable law. First Cash and Cash America also plan to file other documents with the SEC regarding the proposed transaction. This report is not a substitute for any prospectus, proxy statement or any other document which First Cash or Cash America may file with the SEC in connection with the proposed transaction. INVESTORS AND SECURITY HOLDERS OF FIRST CASH AND CASH AMERICA ARE URGED TO READ THE JOINT PROXY STATEMENT/PROSPECTUS AND ANY OTHER RELEVANT DOCUMENTS THAT WILL BE FILED WITH THE SEC CAREFULLY AND IN THEIR ENTIRETY WHEN THEY BECOME AVAILABLE BECAUSE THEY WILL CONTAIN IMPORTANT INFORMATION ABOUT FIRST CASH, CASH AMERICA, THE PROPOSED TRANSACTION AND RELATED MATTERS. Investors and stockholders will be able to obtain free copies of the joint proxy statement/prospectus and other documents containing important information about First Cash and Cash America, once such documents are filed with the SEC, through the website maintained by the SEC at www.sec.gov. First Cash and Cash America make available free of charge at www.firstcash.com and www.cashamerica.com, respectively (in the "Investor" or "Investor Relations" section, as applicable), copies of materials they file with, or furnish to, the SEC.

#### **Participants In The Merger Solicitation**

First Cash, Cash America, and certain of their respective directors, executive officers and other members of management and employees may be deemed to be participants in the solicitation of proxies from the stockholders of First Cash and Cash America in connection with the proposed transaction. Information about the directors and executive officers of First Cash is set forth in its proxy statement for its 2015 annual meeting of stockholders, which was filed with the SEC on April 30, 2015. Information about the directors of Cash America is set forth in its proxy statement for its 2016 annual meeting of shareholders, which was filed with the SEC on April 7, 2016, and information about the executive officers of Cash America is set forth in Cash America's Annual Report on Form 10-K, which was filed with the SEC on February 26, 2016. These documents can be obtained free of charge from the sources indicated above. Other information regarding those persons who are, under the rules of the SEC, participants in the proxy solicitation and a description of their direct and indirect interests, by security holdings or otherwise, will be contained in the joint proxy statement/prospectus and other relevant materials to be filed with the SEC when they become available.

#### Item 9.01 Financial Statements and Exhibits

(d) Exhibits

Exhibit <u>Number</u> 99.1	Description of Exhibit Press release, dated April 28, 2016, announcing First Cash's financial results for the three month period ended March 31, 2016.
99.2	Joint Press Release of First Cash and Cash America, issued April 28, 2016
99.3	Investor Presentation, dated April 28, 2016

#### SIGNATURES

Pursuant to the requirements of the Securities Exchange Act of 1934, the registrant has duly caused this report to be signed on its behalf by the undersigned thereunto duly authorized.

Dated: April 28, 2016

FIRST CASH FINANCIAL SERVICES, INC. (Registrant)

/s/ R. DOUGLAS ORR

R. Douglas Orr Executive Vice President and Chief Financial Officer (Principal Financial and Accounting Officer)

#### EXHIBIT INDEX

Exhibit Number	Description of Exhibit
99.1 99.2	Press release, dated April 28, 2016, announcing First Cash's financial results for the three month period ended March 31, 2016.  Joint Press Release of First Cash Financial Services, Inc. and Cash America, issued April 28, 2016
99.3	Investor Presentation, dated April 28, 2016



#### First Cash Reports First Quarter Adjusted Earnings of \$0.48 per Share; Increases Earnings Guidance for 2016; and Declares Quarterly Dividend of \$0.125

Separately Announces Merger with Cash America International

Conference Call Scheduled for 8:00 a.m. ET Today

ARLINGTON, Texas (April 28, 2016) — First Cash Financial Services, Inc. (NASDAQ: FCFS), a leading international operator of retail pawn stores in the U.S. and Latin America, today announced revenue, net income and earnings per share for the three month period ended March 31, 2016.

Mr. Rick Wessel, chief executive officer, stated, "Our first quarter earnings results exceeded our expectations driven by accelerating growth in pawn revenues and receivables coupled with the addition of 200 new and acquired stores. Core pawn revenues in Latin America increased 31% on a currency-adjusted basis and same-store core revenues in the region grew 8% compared to the prior-year period. We also saw positive sequential pawn lending trends in our U.S. operations. Given this combined momentum across the major regions, we are raising our full year earnings guidance.

"While we are pleased with the strong start to the year, we are particularly excited about our separately announced merger agreement with Cash America International. This is a transformational combination that we believe will create significant shareholder value," Mr. Wessel concluded.

The Company today also announced that the Board of Directors has declared a second quarter cash dividend of \$0.125 per common share. The dividend is payable on June 15, 2016 to stockholders of record as of June 1, 2016.

Note: All growth rates presented above and in "Revenue Highlights" and "Pawn Operating Metrics" are calculated on a constant currency basis, a non-GAAP measure defined elsewhere in this release. The average Mexican peso to U.S. dollar exchange rate for the three-month period ended March 31, 2016 was 18.0 pesos / dollar versus 14.9 pesos / dollar in the comparable prior-year period.

#### **Earnings Highlights**

- Diluted earnings per share for the first quarter of 2016 totaled \$0.47, which includes the impact of non-recurring acquisition expenses of \$0.01 per share. Excluding these expenses, adjusted diluted earnings per share were \$0.48 for the first quarter of 2016 compared to \$0.59 in the prior-year period. Adjusted net income and adjusted net income per share are defined in the detailed reconciliation of non-GAAP financial measures provided elsewhere in this release.
- Adjusted earnings for the first quarter of 2016 were negatively impacted by \$0.07 per share due to the strong U.S. dollar and the resulting 21% year-over-year decline in the average value of the Mexican peso. There were approximately \$0.05 per share of additional earnings impacts due to expected revenue declines in non-core jewelry scrapping and payday lending operations.

Adjusted EBITDA (earnings before interest, taxes, depreciation, amortization and certain non-recurring charges) for the trailing twelve months ended March 31, 2016 totaled \$128.7 million and net income was \$57.1 million for the same trailing twelve month period. A reconciliation of adjusted EBITDA to net income is provided elsewhere in this release.

#### **Revenue Highlights**

- Consolidated core revenue from retail merchandise sales and pawn service fees increased 18% during the first quarter of 2016 compared to the first quarter of 2015.
   Total revenue increased 14% to \$183 million, reflecting the strong growth in core pawn revenues partially offset by expected declines in total non-core payday lending and jewelry scrapping revenues.
- Core pawn revenues in Latin America grew 31% in the first quarter of 2016 and represented 58% of total core revenues. U.S. core pawn revenues increased over 4% for the quarter.
- Retail merchandise sales in pawn stores increased by 19% for the first quarter of 2016 compared to the prior-year period, driven by increased sales of 31% in Latin America and 6% in the U.S.
- Pawn fee revenue grew 17% in total compared to the prior-year period, with increases of 31% in Latin America and 1% in the U.S.
- Consolidated same-store core revenue increased 3% for the first quarter, driven by same-store core pawn revenue growth in Latin America of 8%. U.S. core same-store revenue decreased 2%, primarily the result of lower pawn fees resulting from lower pawn receivable balances.

#### **Pawn Operating Metrics**

- During the first quarter of 2016, pawn loans outstanding increased by 37% in Latin America, 2% in the U.S. and 19% in total compared to the prior-year period. Same-store pawn loans receivable in Mexico increased 5% compared to the prior-year period, while U.S. same-store pawn loans decreased less than 4%, reflecting a significant sequential improvement over the previous quarter's decrease of over 6%.
- Consolidated gross margins on retail merchandise sales remained strong at 37% during the first quarter of 2016. Excluding the impact of slightly lower retail margins in the newly acquired stores in Latin America, retail margins were 38%, which was consistent with the prior-year period.
- First quarter wholesale scrap jewelry margins increased significantly to 20% compared to 14% in the prior-year period. However, the trend of weaker scrap jewelry volumes continued.
- The average monthly pawn loan portfolio yield was approximately 13.5% for the first quarter of 2016, which was consistent with the prior-year period yield of 13.7%.
- The combined yield from pawn gross profits (pawn fees plus sales gross profit), as a percentage of pawn assets (pawn receivables plus inventories), was 176% in the first quarter of 2016.
- Total inventories at March 31, 2016 increased 17% compared to March 31, 2015, which is in-line with store growth and acquisitions. Annualized inventory turns for the trailing twelve months ended March 31, 2016 were 3.4 times per year. Aged inventories (items held for over a year) accounted for approximately 5% of total inventories at March 31, 2016, which is a sequential improvement over aged inventories of 6% at December 31, 2015.

#### **Store Count Activity**

- A total of 200 pawn stores were added in the first quarter of 2016, which was composed of 199 new and acquired stores in Latin America and one store acquired in the U.S. For the twelve months ended March 31, 2016, the Company has added 250 pawn stores in Latin America and 29 pawn stores in the U.S., representing increases of 38% and 11%, respectively.
- As previously announced in January 2016, the Company acquired 166 stores in Mexico on January 6, 2016 and 13 stores in El Salvador on February 2, 2016.

• As of March 31, 2016, the Company operated 1,273 stores, of which 95% or 1,204 were pawn stores. There are 936 stores in Latin America, of which 908 are pawn stores, and 337 stores in the U.S., of which 296 are pawn stores.

#### **Financial Metrics**

- The adjusted EBITDA margin was 18% for the trailing twelve months ended March 31, 2016. Excluding the impacts of currency, non-core payday lending and wholesale scrap jewelry operations, the adjusted EBITDA margin decreased 1% compared to the prior-year period. The calculation of adjusted EBITDA margin is provided elsewhere in this release.
- Pre-tax store operating margin was 24% for the trailing twelve months ended March 31, 2016, as compared to 26% in the prior-year period, primarily reflecting contraction in same-store payday lending, scrap sales and the impact of recent acquisitions.
- The Company's adjusted return on equity for the trailing twelve months ended March 31, 2016 was 15% and the adjusted return on assets was 9% for the same period. These financial ratios include the impact of the strong U.S. dollar, but are adjusted to exclude non-recurring expense items described in more detail elsewhere in this release.

#### **Liquidity**

- As of March 31, 2016, the Company had \$54 million in cash on its balance sheet and \$180 million of availability for future borrowings under its long-term revolving bank credit facilities. The average interest rate on the Company's \$40 million outstanding bank debt at quarter end was 3.00%.
- The Company's leverage ratio at March 31, 2016 (outstanding indebtedness divided by trailing twelve months adjusted EBITDA) was 1.9:1. Net debt, defined as funded debt less invested cash, was \$201 million at March 31, 2016. The leverage ratio of adjusted EBITDA to net debt was 0.6:1 and the ratio of net debt to equity was 0.5:1.
- Cash provided by operating activities was \$90 million for the trailing twelve months ended March 31, 2016, while free cash flow totaled \$61 million. Free cash flow is defined in the detailed reconciliation of non-GAAP financial measures provided elsewhere in this release.
- For the trailing twelve months ended March 31, 2016, the Company invested \$71 million in acquisitions, \$23 million in capital expenditures, \$23 million in stock repurchases and \$4 million in dividend payments, funded primarily with operating cash flows and a \$44 million increase in net debt.

#### **Cash Dividends**

- The Company paid a cash dividend of \$0.125 per share during the first quarter of 2016.
- The Board of Directors declared a \$0.125 per share second quarter cash dividend on common shares outstanding, which will be paid on June 15, 2016 to stockholders of record as of June 1, 2016.

#### Fiscal 2016 Outlook

- The 2016 outlook for earnings and stores does not include any assumptions regarding earnings or store additions related to the announced merger with Cash America International.
- Based on first quarter results and a slightly improved outlook for the peso exchange rate, the Company is raising its fiscal full-year 2016 guidance for earnings to be in the range of \$2.25 to \$2.45 per diluted share. This is \$0.05 above its previously announced range of \$2.20 to \$2.40 per diluted share. These estimates reflect the following assumptions:
  - Using an estimated exchange rate of approximately 18.0 Mexican pesos / U.S. dollar for fiscal 2016, the guidance assumes approximately \$0.30 to \$0.35 of earnings per share drag, net of tax, as compared to the actual average rate of 15.8 in fiscal 2015.

- Fiscal 2016 estimates continue to be tempered by expected declines in earnings from payday lending operations of approximately \$0.08 to \$0.12 per share, net of tax. The Company expects total U.S. payday lending revenues to be less than 3% of consolidated revenues in 2016.
- The fiscal 2016 guidance range excludes the impact of non-recurring acquisition expenses of \$0.01 per share in the first quarter and any such acquisition expenses incurred during the remainder of fiscal 2016, including expenses related to the merger announced today.
- Excluding any significant acquisitions, the Company expects to add approximately 210 to 225 new stores in 2016, of which 200 additions have already occurred in the first quarter. Additionally, the Company will continue to look opportunistically for full-service pawn acquisitions in strategic markets in both Latin America and the U.S., which could further drive revenue and result in additional EBITDA growth for 2016.

#### **Additional Commentary and Analysis**

Mr. Wessel further commented on the first quarter results, "We experienced especially strong growth in revenue and pawn loans in Latin America driven by new stores, acquisitions and impressive same-store results. Of significant note was the 37% growth in currency-adjusted pawn receivables in Latin America, which has historically been a strong leading indicator of future revenue growth. Although the dollar value of the Mexican peso stabilized during the quarter and the average exchange rate improved over our original expectations, currency still impacted our earnings by approximately \$0.07 per share given the 21% year-over year decline in the Mexican peso. Although the U.S. pawn environment has been challenging, we are excited about the sequential improvement in same-store pawn demand and better than expected retail sales results.

"The first quarter results for the 211 stores recently acquired in Mexico, Guatemala and El Salvador in December and early this year were encouraging. We are well underway in our efforts to integrate these stores onto our proprietary point-of-sale and pawn management technology platform. We intend to implement our best practice lending and retailing policies at these stores as we believe this will drive long-term improvements in retail sales and margins, loan yields and the overall return on pawn assets. We also believe that we can achieve additional administrative cost synergies in the second half of the year that will drive further earnings accretion.

"We continue to believe our pawn operations in both Mexico and the U.S. are well positioned to provide affordable short-term credit to unbanked and underbanked consumers in targeted markets with favorable population and demographic trends. Although we continue to be challenged by headwinds from weaker foreign currency exchange rates and the expected decline in our non-core payday and jewelry scrapping operations, First Cash has demonstrated a history of consistent revenue and earnings growth in our core, currency-adjusted pawn operations," Mr. Wessel concluded.

#### **Conference Call and Webcast**

First Cash Financial Services, Inc. and Cash America International, Inc. will host a joint conference call and webcast today, April 28, at 8:00 a.m. ET (7:00 a.m. CT) to discuss the merger transaction as well as both companies' first quarter 2016 financial results, which were separately announced today.

The dial-in number is (212) 231-2930. Participants should dial in 10 minutes prior to the scheduled start time.

A link to the live Webcast of the conference call will be available on the investor relations section of each company's website at www.cashamerica.com and www.firstcash.com.

A link to the webcast replay will be available shortly after the call concludes on the companies' investor relations websites. A replay may also be accessed for 72 hours by dialing toll-free: (800) 633-8284 or +1-402-977-9140 for international callers. The replay confirmation code is 21776991.

#### Forward-Looking Information

This release contains forward-looking statements about the business, financial condition and prospects of First Cash Financial Services, Inc. and its wholly owned subsidiaries (together, the "Company") and the proposed transaction with Cash America International. Forward-looking statements, as that term is defined in the Private Securities Litigation Reform Act of 1995, can be identified by the use of forward-looking terminology such as "believes," "projects," "expects," "may," "estimates," "should," "plans," "targets," "intends," "could," or "anticipates," or the negative thereof, or other variations thereon, or comparable terminology, or by discussions of strategy or objectives. Forward-looking statements can also be identified by the fact these statements do not relate strictly to historical or current matters. Rather, forward-looking statements relate to anticipated or expected events, activities, trends or results. Because forward-looking statements relate to matters that have not yet occurred, these statements are inherently subject to risks and uncertainties.

Forward-looking statements in this release include, without limitation, the Company's expectations of earnings per share, earnings growth, expansion strategies, the impact of new or existing regulations, store openings, liquidity (including the availability of capital under existing credit facilities), cash flow, consumer demand for the Company's products and services, income tax rates, currency exchange rates, future share repurchases and anticipated dividend payments, the price of gold and the impacts thereof, future earnings accretion and related transaction expenses from acquisitions and mergers, the successful completion of expected acquisitions, anticipated debt repayments, the ability to successfully integrate acquisitions and other performance results. These forward-looking statements with respect to the proposed transaction with Cash America International include, without limitation, the benefits of the proposed transaction and the expected completion of the transaction. These statements are made to provide the public with management's current assessment of the Company's business. Although the Company believes the expectations reflected in forward-looking statements are reasonable, there can be no assurances such expectations will prove to be accurate. Security holders are cautioned such forward-looking statements involve risks and uncertainties. Certain factors may cause results to differ materially from those anticipated by the forward-looking statements made in this release. Such factors are difficult to predict and many are beyond the control of the Company and may include, without limitation, the following:

- · changes in foreign currency exchange rates and the U.S. dollar to the Mexican peso and Guatemalan quetzal exchange rates in particular;
- new federal, state or local legislative initiatives or governmental regulations (or changes to existing laws and regulations) affecting pawn businesses, consumer loan businesses and credit services organizations (in the United States, Mexico, Guatemala and El Salvador), including administrative or legal interpretations thereto;
- changes in consumer demand, including purchasing, borrowing and repayment behaviors;
- changes in regional, national or international economic conditions, including inflation rates, unemployment rates and energy prices;
- changes in pawn forfeiture rates and credit loss provisions;
- · changes in the market value of pawn collateral and merchandise inventories, including gold prices and the value of consumer electronics and other products;
- · changes or increases in competition;
- the ability to locate, open and staff new stores and successfully integrate acquisitions;
- the availability or access to sources of used merchandise inventory;
- · changes in credit markets, interest rates and the ability to establish, renew and/or extend the Company's debt financing;
- the ability to maintain banking relationships for treasury services and processing of certain consumer lending transactions;
- the ability to hire and retain key management personnel;
- · risks and uncertainties related to foreign operations in Mexico, Guatemala and El Salvador;
- · changes in import/export regulations and tariffs or duties;

- · changes in banking, anti-money laundering or gun control regulations;
- unforeseen litigation;
- changes in tax rates or policies in the U.S., Mexico, Guatemala and El Salvador;
- · inclement weather, natural disasters and public health issues;
- · security breaches, cyber attacks or fraudulent activity;
- a prolonged interruption in the Company's operations of its facilities, systems, and business functions, including its information technology and other business systems:
- the implementation of new, or changes in the interpretation of existing, accounting principles or financial reporting requirements;
- · future business decisions;
- · the risk that the required stockholder approvals to approve the proposed transaction with Cash America International may not be obtained;
- · the risks that condition(s) to closing of the proposed transaction may not be satisfied;
- · the length of time necessary to consummate the proposed transaction;
- the risk that the Company and Cash America International businesses will not be integrated successfully;
- the risk that the cost savings, synergies and growth from the proposed transaction may not be fully realized or may take longer to realize than expected;
- the diversion of management time on transaction-related issues;
- · the risk that costs associated with the integration of the Company and Cash America International are higher than anticipated; and
- · litigation risk related to the proposed transaction.

These and other risks, uncertainties and regulatory developments are further and more completely described in the Company's 2015 annual report on Form 10-K filed with the Securities and Exchange Commission (the "SEC") on February 17, 2016, including the risks described in Part 1, Item 1A, "Risk Factors" of the Company's annual report, and other reports filed with the SEC. Many of these risks and uncertainties are beyond the ability of the Company to control, nor can the Company predict, in many cases, all of the risks and uncertainties that could cause its actual results to differ materially from those indicated by the forward-looking statements. The forward-looking statements contained in this release speak only as of the date of this release, and the Company expressly disclaims any obligation or undertaking to report any updates or revisions to any such statement to reflect any change in the Company's expectations or any change in events, conditions or circumstances on which any such statement is based, except as required by law.

#### Additional Information And Where To Find It

This communication is for informational purposes only and does not constitute an offer to sell or the solicitation of an offer to buy any securities or a solicitation of any vote or approval with respect to the proposed transaction between the Company and Cash America International or otherwise, nor shall there be any sale, issuance or transfer of securities in any jurisdiction in contravention of applicable law. No offer of securities shall be made except by means of a prospectus meeting the requirements of Section 10 of the Securities Act of 1933, as amended. The proposed transaction between the Company and Cash America International will be submitted to the respective stockholders of the Company and Cash America for their consideration. The Company will file with the SEC a registration statement on Form S-4 that will include a joint proxy statement of the Company and Cash America International that also constitutes a prospectus of the Company. The Company and Cash America International will deliver the joint proxy statement/prospectus to their respective stockholders as required by applicable law. The Company and Cash America International also plan to file other documents with the SEC regarding the proposed transaction. This communication is not a substitute for any prospectus, proxy statement or any other document which the Company or Cash America International may file with the SEC in connection with the proposed transaction. INVESTORS AND SECURITY HOLDERS OF THE COMPANY AND CASH AMERICA INTERNATIONAL ARE URGED TO READ THE JOINT PROXY STATEMENT/PROSPECTUS AND ANY OTHER RELEVANT DOCUMENTS THAT WILL BE FILED WITH

THE SEC CAREFULLY AND IN THEIR ENTIRETY WHEN THEY BECOME AVAILABLE BECAUSE THEY WILL CONTAIN IMPORTANT INFORMATION ABOUT THE COMPANY, CASH AMERICA INTERNATIONAL, THE PROPOSED TRANSACTION AND RELATED MATTERS. Investors and stockholders will be able to obtain free copies of the joint proxy statement/prospectus and other documents containing important information about the Company and Cash America International, once such documents are filed with the SEC, through the website maintained by the SEC at www.sec.gov. The Company and Cash America International make available free of charge at www.firstcash.com and www.cashamerica.com, respectively (in the "Investor" or "Investor Relations" section, as applicable), copies of materials they file with, or furnish to, the SEC.

#### **Participants In The Merger Solicitation**

The Company, Cash America International, and certain of their respective directors, executive officers and other members of management and employees may be deemed to be participants in the solicitation of proxies from the stockholders of the Company and Cash America International in connection with the proposed transaction. Information about the directors and executive officers of the Company is set forth in its proxy statement for its 2015 annual meeting of stockholders, which was filed with the SEC on April 30, 2015. Information about the directors of Cash America International is set forth in its proxy statement for its 2016 annual meeting of shareholders, which was filed with the SEC on April 7, 2016, and information about the executive officers of Cash America International is set forth in Cash America's Annual Report on Form 10-K, which was filed with the SEC on February 26, 2016. These documents can be obtained free of charge from the sources indicated above. Other information regarding those persons who are, under the rules of the SEC, participants in the proxy solicitation and a description of their direct and indirect interests, by security holdings or otherwise, will be contained in the joint proxy statement/prospectus and other relevant materials to be filed with the SEC when they become available.

#### **About First Cash**

With over 1,270 retail and consumer lending locations in the U.S., Mexico, Guatemala and El Salvador, First Cash Financial Services, Inc. is a leading international operator of pawn stores. First Cash focuses on serving cash and credit constrained consumers through its retail pawn locations, which buy and sell a wide variety of jewelry, consumer electronics, power tools, household appliances, sporting goods, musical instruments and other merchandise, and make small consumer pawn loans secured by pledged personal property. Approximately 97% of the Company's revenues are from pawn operations.

First Cash is a component company in both the **Standard & Poor's SmallCap 600 Index**® and the **Russell 2000 Index**®. First Cash's common stock (ticker symbol "FCFS") is traded on the **NASDAQ Global Select Market**, which has the highest initial listing standards of any stock exchange in the world based on financial and liquidity requirements.

# FIRST CASH FINANCIAL SERVICES, INC. CONDENSED CONSOLIDATED STATEMENTS OF INCOME (UNAUDITED)

Three Months Ended

Revenue         2016         2015           Revail merchandise sales         \$ 118,76         \$ 110,405           Pawn loan fees         5,133         48,654           Consumer loan and credit services fees         7,308         7,505           Wholesale scrap jewelry revenue         183,03         176,022           Total revenue         74,422         66,245           Consumer loan and credit services loss provision         7,422         66,245           Cots of retail merchandise sold         7,422         67,262           Cots of retail merchandise sold         7,422         68,245           Cossumer loan and credit services loss provision         7,422         68,245           Cots of retail merchandise sold         8,134         7,252           Cots of retail merchandise sold         8,134         7,252           Store open and geventees         8,134         5,231           Administrative expenses         17,668         13,83           Depreciation and anortization         4,249         4,249			March 31,		
Retail merchandise sales         \$ 118,7%         \$ 110,45           Pawn loan fees         51,433         48,654           Consumer loan and credit services fees         5,666         7,593           Wholes excrap jewelry revenue         73,008         9,302           Total revenue         183,203         176,023           Cost frevenue         74,422         68,246           Consumer loan and credit services loss provision         1,047         997           Cost of revenue         10,463         77,252           Net revenue         10,163         78,775           Net revenue         10,163         98,771           Expenses and other income:         11,668         13,838           Expense sand other income:         15,641         52,212           Administrative expenses         5,541         52,221           Administrative expenses         15,648         13,838           Depreciation and amortization         4,937         4,547           Interest income         22,202         4,348           Total expenses and other income         22,202         4,348           Income before income taxes         19,661         24,309           Provision for income taxes         19,678         5,047					
Retail merchandise sales         \$ 118,76         \$ 110,45           Paw loan fees         51,433         48,654           Cossumer loan and credit services fees         5,666         7,595           Wholesale scrap jewelry revenue         13,20         9,202           Total revenue	Parameter.	(in th	nousands, excep	ot per sh	are amounts)
Pawn loan fees       51,433       48,654         Consumer loan and credit services fees       7,508       9,320         Wholesal scrap jewelry revenue       183,203       176,022         Total revenue       8       74,422       68,246         Cost of revenue:       8,009       70       68,246       70       997         Cost of wholesale scrap jewelry sold       10,47       997       997         Cost of wholesale scrap jewelry sold       10,83       7,252         Net revenue       10,863       9,871         Expense and other income:       10,863       9,871         Expenses and other income:       10,863       9,872         Expense series expenses       17,668       13,838         Depreciation and amortization       4,937       4,547         Interest expense       4,460       4,020         Interest income       2,224       4,349         Total expenses and other income       2,232       74,342         Interest income taxes       1,961       24,349         Income before income taxes       6,487       7,601         Provision for income taxes       6,487       7,601         Provision for income taxes       5,047       8,027		¢	110 776	ď	110 454
Consumer loan and credit services fees         5,666         7,595           Wholesale scrap jewelry revenue         7,308         9,320           Total revenue         183,203         176,023           Cost of revenue:         2         68,246           Cost of retail merchandise sold         74,422         68,246           Consumer loan and credit services loss provision         1,047         997           Cost of wholesale scrap jewelry sold         5,871         8,009           Total cost of revenue         81,340         77,252           Net revenue         110,663         98,771           Expenses and other income:         55,411         52,321           Administrative expenses         55,411         52,321           Administrative expenses         17,668         13,838           Depreciation and amortization         4,937         4,547           Interest expense         4,460         4,020           Interest income         27,432         3,449           Total expenses and other income         2,74,322           Revision for income taxes         6,487         7,610           Provision for income taxes         5,137         8,167         9,167           Revision for income taxes         5,047		<b>3</b>		Э	
Wholesale scrap jewelry revenue         7,308         9,308           Total revenue         183,203         176,023           Cost of revenue         74,422         68,246           Consumer loan and credit services loss provision         1,047         997           Cost of wholesale scrap jewelry sold         81,340         77,525           Cost of revenue         81,340         77,525           Net revenue         101,663         98,711           Expenses and other income:         55,411         52,321           Store operating expenses         55,411         52,321           Administrative expenses         17,668         13,838           Depreciation and amortization         4,937         4,547           Interest schense         4,402         4,002           Interest income         274         3,438           Total expenses and other income         82,202         74,382           Income before income taxes         5,417         5,017           Provision for income taxes         5,437         7,601           Net income per share:         5,437         5,017           Since         5,047         5,059           Diluted         28,241         28,421           Basic <td></td> <td></td> <td></td> <td></td> <td></td>					
Total revenue         183,203         176,028           Cost of revenue:         68,246         68,246           Cost of cost merchandise sold         1,047         997           Cost of wholesale scrap jewelry sold         81,340         77,252           Net evenue         103         38,71           Store operating expense         55,411         52,321           Administrative expenses         17,668         13,838           Depreciation and amortization         4,407         4,547           Interest expense         4,407         4,547           Interest income         2,274         344           Total expenses and other income         2,274         344           Interest expense         4,460         4,020           Interest income         2,274         344           Total expenses and other income         2,274         344           Provision for income taxes         19,661         24,389           Provision for income taxes         19,661         24,389           Provision for income taxes         5,047         5,047           Net income         5,047         5,059           Basic         5,047         5,059           Diluted         28,241         <					
Cost of revenue:         Total terchandise sold         74,422         68,246           Consumer loan and credit services loss provision         1,047         997           Cost of wholesale scrap jewelry sold         5,871         8,009           Total cost of revenue         81,340         77,252           Net revenue         101,663         98,771           Expenses and other income:         55,411         52,321           Administrative expenses         55,411         52,321           Administrative expenses         17,668         13,838           Depreciation and amortization         4,937         4,547           Interest expense         4,460         4,020           Interest income         (274)         (344)           Total expenses and other income         82,202         74,382           Income before income taxes         19,661         24,389           Provision for income taxes         5,047         5,059           Net income per share:         8,047         5,059           Basic         9,047         5,059           Diluted         5,047         5,059           Weighted average shares outstanding:         28,241         28,020           Diluted         28,241         28,020<		<u> </u>			
Cost of retail merchandise sold         74,422         68,246           Consumer loan and credit services loss provision         1,047         997           Cost of wholesale scrap jewelry sold         5,871         8,009           Total cost of revenue         81,343         97,7252           Net revenue         101,663         98,711           Expenses and other income:         55,411         52,321           Administrative expenses         17,668         13,838           Depreciation and amortization         4,467         4,002           Interest expense         4,460         4,002           Interest income         82,242         74,382           Total expenses and other income         82,242         74,382           Income before income taxes         19,661         24,389           Provision for income taxes         19,661         24,389           Net income         \$ 13,174         \$ 16,788           Net income before income taxes         \$ 0,47         \$ 0.59           Net income per share:         \$ 0,47         \$ 0.59           Basic         \$ 0,47         \$ 0.59           Diluted         \$ 0,47         \$ 0.59           Weighted average shares outstanding:         28,241         28,402<			183,203		176,023
Consumer loan and credit services loss provision         1,047         997           Cost of wholesale scrap jewelry sold         5,871         8,009           Total cost of revenue         81,340         77,252           Net revenue         101,863         98,71           Express and other income:         55,411         52,321           Store operating expenses         17,668         13,838           Depreciation and amortization         4,937         4,547           Interest expense         4,460         4,020           Interest income         (274)         (344)           Total expenses and other income         82,022         74,382           Income before income taxes         19,661         24,389           Provision for income taxes         5,131         5,687           Net income         \$ 13,174         \$ 16,788           Net income         \$ 13,174         \$ 16,788           Net income per share:         \$ 0.59         \$ 0.59           Diluted         \$ 0.47         \$ 0.59           Weighted average shares outstanding:         28,241         28,402           Basic         28,241         28,022           Diluted         28,241         28,022					
Cost of wholesale scrap jewelry sold         5,871         8,009           Total cost of revenue         81,340         77,252           Net revenue         101,863         98,771           Expenses and other income:         55,411         52,321           Store operating expenses         55,411         52,321           Administrative expenses         17,668         13,838           Depreciation and amortization         4,937         4,547           Interest expense         4,401         4,027           Interest income         62,202         74,382           Income before income taxes         19,661         24,389           Provision for income taxes         19,661         24,389           Provision for income taxes         5,13,74         5,678           Net income         \$ 0,47         5,089           Diluted         \$ 0,47         0,59           Basic         \$ 0,47         0,59           Diluted         \$ 0,47         0,59           Weighted average shares outstanding:         28,241         28,402           Basic         28,241         28,402           Diluted         28,241         28,602					
Total cost of revenue         81,340         77,252           Net revenue         101,863         98,71           Expenses and other income:         55,411         52,321           Store operating expenses         55,411         52,321           Administrative expenses         13,838         13,838           Depreciation and amortization         4,937         4,547           Interest expense         4,460         4,020           Interest income         82,202         74,382           Income before income taxes         19,661         24,382           Provision for income taxes         6,487         7,601           Net income         5 13,174         \$ 16,788           Net income per share:         \$ 0,47         \$ 0,59           Diluted         \$ 0,47         \$ 0,59           Weighted average shares outstanding:         28,241         28,402           Basic         28,241         28,402           Diluted         28,241         28,402           Diluted         28,241         28,602	±				
Net revenue         101,863         98,771           Expenses and other income:         55,411         52,321           Store operating expenses         17,668         13,838           Depreciation and amortization         4,937         4,547           Interest expense         4,460         4,020           Interest income         2,274         3,349           Total expenses and other income         82,202         74,382           Income before income taxes         19,661         24,389           Provision for income taxes         6,487         7,601           Net income         \$ 13,174         \$ 16,788           Net income per share:         \$ 0.47         \$ 0.59           Diluted         \$ 0.47         \$ 0.59           Weighted average shares outstanding:         \$ 0.47         \$ 0.59           Basic         28,241         28,402           Diluted         28,241         28,620					8,009
Expenses and other income:       Store operating expenses       55,411       52,321         Administrative expenses       17,668       13,838         Depreciation and amortization       4,937       4,547         Interest expense       4,460       4,020         Interest income       (274)       (344)         Total expenses and other income       82,202       74,382         Income before income taxes       19,661       24,389         Provision for income taxes       6,487       7,601         Net income       \$ 13,174       \$ 16,788         Net income per share:       \$ 0.47       \$ 0.59         Diluted       \$ 0.47       \$ 0.59         Weighted average shares outstanding:       \$ 0.47       \$ 0.59         Basic       28,241       28,402         Diluted       28,241       28,620	Total cost of revenue		81,340		77,252
Store operating expenses       55,411       52,321         Administrative expenses       17,668       13,838         Depreciation and amortization       4,937       4,547         Interest expense       4,460       4,020         Interest income       82,022       74,382         Income before income taxes       19,661       24,389         Provision for income taxes       6,487       7,601         Net income       \$ 0,47       \$ 16,788         Net income per share:       \$ 0,47       \$ 0.59         Diluted       \$ 0,47       \$ 0.59         Weighted average shares outstanding:       \$ 28,241       28,402         Diluted       28,241       28,622	Net revenue		101,863		98,771
Administrative expenses       17,668       13,838         Depreciation and amortization       4,937       4,547         Interest expense       4,460       4,020         Interest income       82,202       74,382         Income before income taxes       19,661       24,389         Provision for income taxes       6,487       7,601         Net income       \$ 13,174       \$ 16,788         Net income per share:         Basic       \$ 0.47       \$ 0.59         Diluted       \$ 0.47       \$ 0.59         Weighted average shares outstanding:         Basic       28,241       28,402         Diluted       28,241       28,620	Expenses and other income:				
Depreciation and amortization       4,937       4,547         Interest expense       4,460       4,020         Interest income       (274)       (344)         Total expenses and other income       82,202       74,382         Income before income taxes       19,661       24,389         Provision for income taxes       6,487       7,601         Net income       \$ 13,174       \$ 16,788         Net income per share:       8       0.47       \$ 0.59         Diluted       \$ 0.47       0.59         Weighted average shares outstanding:         Basic       28,241       28,402         Diluted       28,241       28,620	Store operating expenses		55,411		52,321
Interest expense       4,460       4,020         Interest income       (274)       (344)         Total expenses and other income       82,202       74,382         Income before income taxes       19,661       24,389         Provision for income taxes       6,487       7,601         Net income       \$13,174       \$16,788         Net income per share:       8       0.47       \$0.59         Diluted       \$0.47       0.59         Weighted average shares outstanding:       8       28,241       28,402         Diluted       28,241       28,620	Administrative expenses		17,668		13,838
Interest income         (274)         (344)           Total expenses and other income         82,202         74,382           Income before income taxes         19,661         24,389           Provision for income taxes         6,487         7,601           Net income         \$ 13,174         \$ 16,788           Net income per share:         8         0.47         \$ 0.59           Diluted         \$ 0.47         \$ 0.59           Weighted average shares outstanding:         8         28,241         28,402           Diluted         28,241         28,620	Depreciation and amortization		4,937		4,547
Total expenses and other income         82,202         74,382           Income before income taxes         19,661         24,389           Provision for income taxes         6,487         7,601           Net income         \$ 13,174         \$ 16,788           Net income per share:         \$ 0.47         \$ 0.59           Diluted         \$ 0.47         \$ 0.59           Weighted average shares outstanding:         Basic         28,241         28,402           Diluted         28,241         28,620	Interest expense		4,460		4,020
Income before income taxes         19,661         24,389           Provision for income taxes         6,487         7,601           Net income         \$ 13,174         \$ 16,788           Net income per share:         8 0.47         \$ 0.59           Diluted         \$ 0.47         \$ 0.59           Weighted average shares outstanding:         8 0.47         \$ 0.59           Basic         28,241         28,402           Diluted         28,241         28,620	Interest income		(274)		(344)
Provision for income taxes         6,487         7,601           Net income         \$ 13,174         \$ 16,788           Net income per share:         \$ 0.47         \$ 0.59           Diluted         \$ 0.47         \$ 0.59           Weighted average shares outstanding:         \$ 0.47         \$ 0.59           Basic         28,241         28,402           Diluted         28,241         28,620	Total expenses and other income		82,202		74,382
Net income       \$ 13,174       \$ 16,788         Net income per share:       Basic       \$ 0.59         Diluted       \$ 0.47       \$ 0.59         Weighted average shares outstanding:       Basic       28,241       28,402         Diluted       28,241       28,620	Income before income taxes		19,661		24,389
Net income per share:         Basic       \$ 0.47       \$ 0.59         Diluted       \$ 0.47       \$ 0.59         Weighted average shares outstanding:       28,241       28,402         Diluted       28,241       28,620	Provision for income taxes		6,487		7,601
Basic       \$ 0.47       \$ 0.59         Diluted       \$ 0.47       \$ 0.59         Weighted average shares outstanding:       8 28,241       28,402         Diluted       28,241       28,620	Net income	\$	13,174	\$	16,788
Diluted       \$ 0.47       \$ 0.59         Weighted average shares outstanding:       Basic       28,241       28,402         Diluted       28,241       28,620	Net income per share:				
Weighted average shares outstanding:       28,241       28,402         Basic       28,241       28,620         Diluted       28,241       28,620	Basic	\$	0.47	\$	0.59
Basic       28,241       28,402         Diluted       28,241       28,620	Diluted	\$	0.47	\$	0.59
Diluted <b>28,241</b> 28,620	Weighted average shares outstanding:				
	Basic		28,241		28,402
Dividends declared per common share \$ 0.125 \$ —	Diluted		28,241		28,620
	Dividends declared per common share	\$	0.125	\$	_

#### FIRST CASH FINANCIAL SERVICES, INC. CONDENSED CONSOLIDATED BALANCE SHEETS (UNAUDITED)

	March 31, 2016 2015		December 31, 2015
	2010	(in thousands)	2013
ASSETS			
Cash and cash equivalents	\$ 54,150	\$ 75,803	\$ 86,954
Pawn loan fees and service charges receivable	17,070	16,232	16,406
Pawn loans	126,620	114,306	117,601
Consumer loans, net	985	977	1,118
Inventories	90,714	82,554	93,458
Prepaid expenses and other current assets	6,911	3,302	9,897
Total current assets	296,450	293,174	325,434
Property and equipment, net	120,712	112,587	112,447
Goodwill	315,439	276,545	295,609
Deferred tax assets	10,993	8,845	9,321
Other non-current assets	10,291	10,887	10,084
Total assets	\$ 753,885	\$ 702,038	\$ 752,895
LIABILITIES AND STOCKHOLDERS' EQUITY			
Accounts payable and accrued liabilities	\$ 54,496	\$ 41,704	\$ 42,252
Income taxes payable	1,433	50	3,923
Total current liabilities	55,929	41,754	46,175
Revolving unsecured credit facility	40,000	14,500	58,000
Senior unsecured notes	196,037	195,409	195,874
Deferred tax liabilities	22,632	17,901	21,464
Total liabilities	314,598	269,564	321,513
Stockholders' equity:			
Preferred stock	_	_	_
Common stock	403	399	403
Additional paid-in capital	203,143	193,278	202,393
Retained earnings	653,248	599,682	643,604
Accumulated other comprehensive loss from cumulative foreign currency translation adjustments	(80,899)	(47,277)	(78,410)
Common stock held in treasury, at cost	(336,608)	(313,608)	(336,608)
Total stockholders' equity	439,287	432,474	431,382
Total liabilities and stockholders' equity	\$ 753,885	\$ 702,038	\$ 752,895

Note: Certain balances as of March 31, 2015 and December 31, 2015 have been reclassified in order to conform to current year presentation. In addition, foreign currency translation adjustments affecting certain deferred tax balances and accumulated other comprehensive loss as of March 31, 2015 have been revised to conform with the current year presentation. As of March 31, 2016, 2015 and December 31, 2015, deferred debt issuance costs of \$3,963,000, \$4,591,000 and \$4,126,000, respectively, are included as a direct deduction from the carrying amount of the senior unsecured notes.

## FIRST CASH FINANCIAL SERVICES, INC. OPERATING INFORMATION (UNAUDITED)

The following table details the components of revenue for the three months ended March 31, 2016 as compared to the three months ended March 31, 2015 (in thousands). Constant currency results exclude the effects of foreign currency translation and are calculated by translating current year results at prior year average exchange rates, which is more fully described elsewhere in this release.

						cy Basis
		Three Months Ended March 31, Increase /				Increase /
	2016		1, Increase / 2015 (Decrease)		h 31, 2016 1-GAAP)	(Decrease) (Non-GAAP)
U.S. revenue:	2010	2013	(Decrease)	(1401	I-GAAF)	(NOII-GAAF)
Retail merchandise sales	\$ 55,061	\$ 52,006	6%	\$	55,061	6%
Pawn loan fees	24,245	23,906	1%		24,245	1%
Consumer loan and credit services fees	5,209	7,064	(26)%		5,209	(26)%
Wholesale scrap jewelry revenue	4,794	5,738	(16)%		4,794	(16)%
	89,309	88,714	1%		89,309	1%
Latin America revenue:						
Retail merchandise sales	63,715	58,448	9%		76,433	31%
Pawn loan fees	27,188	24,748	10%		32,493	31%
Consumer loan and credit services fees	477	531	(10)%		576	8%
Wholesale scrap jewelry revenue	2,514	3,582	(30)%		2,514	(30)%
	93,894	87,309	8%		112,016	28%
Total revenue:						
Retail merchandise sales	118,776	110,454	8%		131,494	19%
Pawn loan fees	51,433	48,654	6%		56,738	17%
Consumer loan and credit services fees	5,686	7,595	(25)%		5,785	(24)%
Wholesale scrap jewelry revenue (1)	7,308	9,320	(22)%		7,308	(22)%
	\$183,203	\$176,023	4%	\$	201,325	14%

<sup>(1)</sup> Wholesale scrap jewelry revenue during the three months ended March 31, 2016 consisted primarily of gold sales, of which approximately 5,200 ounces were sold at an average price of \$1,200 per ounce, compared to approximately 6,500 ounces of gold sold at \$1,199 per ounce in the prior-year period.

## FIRST CASH FINANCIAL SERVICES, INC. OPERATING INFORMATION (CONTINUED) (UNAUDITED)

The following table details customer loans and inventories held by the Company and active credit service organization ("CSO") credit extensions from an independent third-party lender as of March 31, 2016 as compared to March 31, 2015 (in thousands). Constant currency results exclude the effects of foreign currency translation and are calculated by translating current-year balances at the prior-year end-of-period exchange rate, which is more fully described elsewhere in this release.

				Constant Cu	rrency Basis
	Balance at 2016	March 31, 2015	Increase / (Decrease)	Balance at March 31, 2016 (Non-GAAP)	Increase / (Decrease) (Non-GAAP)
U.S.:				<u> </u>	<u> </u>
Pawn loans	\$ 59,318	\$ 58,278	2%	\$ 59,318	2%
CSO credit extensions held by independent third-party (1)	5,250	7,270	(28)%	5,250	(28)%
Other consumer loans	542	526	3%	542	3%
Combined customer loans (2)	65,110	66,074	(1)%	65,110	(1)%
Latin America:					
Pawn loans	67,302	56,028	20%	76,747	37%
Other consumer loans	443	451	(2)%	509	13%
Combined customer loans	67,745	56,479	20%	77,256	37%
Total:					
Pawn loans	126,620	114,306	11%	136,065	19%
CSO credit extensions held by independent third-party (1)	5,250	7,270	(28)%	5,250	(28)%
Other consumer loans	985	977	1%	1,051	8%
Combined customer loans (2)	\$132,855	\$122,553	8%	\$ 142,366	16%
Pawn inventories:					
U.S.	\$ 49,954	\$ 44,124	13%	\$ 49,954	13%
Latin America	40,760	38,430	6%	46,641	21%
Combined inventories	\$ 90,714	\$ 82,554	10%	\$ 96,595	17%

- (1) CSO amounts outstanding are composed of the principal portion of active CSO extensions of credit by an independent third-party lender, which are not included on the Company's balance sheet, net of the Company's estimated fair value of its liability under the letters of credit guaranteeing the extensions of credit.
- (2) Combined customer loans is a non-GAAP measure as it includes CSO credit extensions held by an independent third-party not included on the Company's balance sheet. The Company believes this non-GAAP measure provides investors with important information needed to evaluate the magnitude of potential loan losses and the opportunity for revenue performance of the consumer loan portfolio on an aggregate basis. The Company also believes the comparison of the aggregate amounts from period to period is more meaningful than comparing only the amounts reflected on the Company's balance sheet since both credit services fees revenue and the corresponding loss provision are impacted by the aggregate amount of loans owned by the Company and those guaranteed by the Company as reflected in its financial statements.

#### FIRST CASH FINANCIAL SERVICES, INC. OPERATING INFORMATION (CONTINUED) (UNAUDITED)

The following tables detail the composition of pawn collateral and the average outstanding pawn loan receivable as of March 31, 2016 as compared to March 31, 2015.

	Balanc	e at March 31,
	2016	2015
Composition of pawn collateral:		
U.S. pawn loans:		
General merchandise	45%	44%
Jewelry	55%	56%
	100%	100%
Latin America pawn loans:	<del></del>	
General merchandise	82%	89%
Jewelry	18%	11%
	100%	100%
Total pawn loans:		
General merchandise	65%	66%
Jewelry	35%	34%
	100%	100%

					Constant Cu	irrency Basis
	Balance at	March 31,	Increase/	Ma	ance at rch 31, 2016	Increase / (Decrease)
	2016	2015	(Decrease)		-GAAP)	(Non-GAAP)
Average outstanding pawn loan amount:						·
U.S. pawn loans	\$ 169	\$ 172	(2)%	\$	169	(2)%
Latin America pawn loans	64	64	— %		73	14%
Total pawn loans	90	94	(4)%		96	2%

### FIRST CASH FINANCIAL SERVICES, INC. STORE COUNT ACTIVITY

The following table details store count activity for the three months ended March 31, 2016:

	Pawn Locations (1)	Consumer Loan Locations (2)	Total Locations
U.S.:			
Total locations, beginning of period	296	42	338
Locations acquired	1	_	1
Locations closed or consolidated	(1)	(1)	(2)
Total locations, end of period	296	41	337
Latin America:			
Total locations, beginning of period	709	28	737
New locations opened	20	_	20
Locations acquired	179	_	179
Total locations, end of period	908	28	936
Total:			
Total locations, beginning of period	1,005	70	1,075
New locations opened	20	_	20
Locations acquired	180	_	180
Locations closed or consolidated	(1)	(1)	(2)
Total locations, end of period	1,204	69	1,273

- (1) At March 31, 2016, 137 of the U.S. pawn stores, which are primarily located in Texas, also offered consumer loans or credit services products, while 49 Mexico pawn stores offer consumer loan products.
- (2) The Company's U.S. free-standing consumer loan locations offer a credit services product and are all located in Texas. The Mexico locations offer small, short-term consumer loans.

#### FIRST CASH FINANCIAL SERVICES, INC. NON-GAAP FINANCIAL INFORMATION (UNAUDITED)

The Company uses certain financial calculations such as adjusted net income, adjusted net income per share, adjusted EBITDA, free cash flow and constant currency results (as defined or explained below) as factors in the measurement and evaluation of the Company's operating performance and period-over-period growth. The Company derives these financial calculations on the basis of methodologies other than generally accepted accounting principles ("GAAP"), primarily by excluding from a comparable GAAP measure certain items that the Company does not consider to be representative of its actual operating performance. These financial calculations are "non-GAAP financial measures" as defined in Securities and Exchange Commission ("SEC") rules. The Company uses these financial calculations in operating its business because management believes they are less susceptible to variances in actual operating performance that can result from the excluded items and other infrequent charges. The Company presents these financial measures to investors because management believes they are useful to investors in evaluating the primary factors that drive the Company's operating performance and because management believes they provide greater transparency into the Company's results of operations. However, items that are excluded and other adjustments and assumptions that are made in calculating adjusted net income, adjusted net income per share, adjusted EBITDA, free cash flow and constant currency results are significant components in understanding and assessing the Company's financial performance. These non-GAAP financial measures should be evaluated in conjunction with, and are not a substitute for, the Company's GAAP financial measures. Further, because these non-GAAP financial measures are not determined in accordance with GAAP and are thus susceptible to varying calculations, adjusted net income, adjusted net income per share, adjusted EBITDA, free cash flow and constant currency results as presented may not be comparable to other

#### Adjusted Net Income and Adjusted Net Income Per Share

Management believes the presentation of adjusted net income and adjusted net income per share ("Adjusted Income Measures") provides investors with greater transparency and provides a more complete understanding of the Company's financial performance and prospects for the future. In addition, management believes the adjustments shown below are useful to investors in order to allow them to compare the Company's financial results for the current period presented with the prior period presented.

## FIRST CASH FINANCIAL SERVICES, INC. NON-GAAP FINANCIAL INFORMATION (CONTINUED) (UNAUDITED)

The following table provides a reconciliation between the net income and diluted earnings per share calculated in accordance with GAAP to the Adjusted Income Measures, which are shown net of tax (in thousands, except per share data):

		Three Months Ended March 31,				
	2016	<b>2016</b> 2015				
	In Thousands	Per Share	In Thousands	Per Share		
Net income, as reported	\$ 13,174	\$ 0.47	\$ 16,788	\$ 0.59		
Adjustments, net of tax:						
Non-recurring restructuring expenses related to U.S. consumer loan operations	<del>_</del>	_	90	_		
Non-recurring store acquisition expenses	260	0.01	46			
Adjusted net income	\$ 13,434	\$ 0.48	\$ 16,924	\$ 0.59		

The following table provides a reconciliation of the gross amounts, the impact of income taxes and the net amounts for each of the adjustments included in the table above (in thousands):

		Three Months Ended March 31,						
		2016			2015			
	Pre-tax	Tax	After-tax	Pre-tax	Tax	After-tax		
Non-recurring restructuring expenses related to U.S. consumer loan operations	<del>\$</del> —	<b>\$</b> —	\$ —	\$ 129	\$39	\$ 90		
Non-recurring store acquisition expenses	400	140	260	65	19	46		
Total adjustments	\$ 400	\$140	\$ 260	\$ 194	\$58	\$ 136		

## FIRST CASH FINANCIAL SERVICES, INC. NON-GAAP FINANCIAL INFORMATION (CONTINUED) (UNAUDITED)

#### <u>Adjusted Earnings Before Interest, Taxes, Depreciation and Amortization</u>

The Company defines adjusted EBITDA as net income before income taxes, depreciation and amortization, interest expense, interest income and non-recurring charges as listed below. The Company believes adjusted EBITDA is commonly used by investors to assess a company's leverage capacity, liquidity and financial performance. However, adjusted EBITDA has limitations as an analytical tool and should not be considered in isolation or as a substitute for net income or other statement of income data prepared in accordance with GAAP. The following table provides a reconciliation of net income to adjusted EBITDA (in thousands):

			Trailing	
	Three Months Ended March 31,		Months Ended March 31,	
	2016	2015	2016	2015
Net income	\$13,174	\$16,788	\$ 57,096	\$ 79,272
Income taxes	6,487	7,601	25,857	33,089
Depreciation and amortization (1)		4,458	17,925	17,662
Interest expense	4,460	4,020	17,327	16,111
Interest income	(274)	(344)	(1,496)	(945)
EBITDA	28,784	32,523	116,709	145,189
Adjustments:				
Non-recurring restructuring expenses related to U.S. consumer loan operations	_	129	8,749	129
Non-recurring store acquisition expenses	400	65	3,210	1,063
Adjusted EBITDA	\$29,184	\$32,717	\$128,668	\$146,381
Adjusted EBITDA margin calculated as follows:				
Total revenue			\$711,782	\$719,123
Adjusted EBITDA			\$128,668	\$146,381
Adjusted EBITDA as a percentage of revenue			18%	20%
Leverage ratio (indebtedness divided by adjusted EBITDA):				
Indebtedness (2)			\$240,000	\$214,500
Adjusted EBITDA			\$128,668	\$146,381
Leverage ratio			1.9:1	1.5:1

- (1) For the three months and trailing twelve months ended March 31, 2015, excludes \$89,000 of depreciation and amortization and for the trailing twelve months ended March 31, 2016, excludes \$404,000 of depreciation and amortization, which are included in the non-recurring restructuring expenses related to U.S. consumer loan operations.
- (2) Excludes deferred debt issuance costs of \$3,963,000 and \$4,591,000 as of March 31, 2016 and 2015, respectively, which are included as a direct deduction from the carrying amount of the senior unsecured notes in the condensed consolidated balance sheets.

## FIRST CASH FINANCIAL SERVICES, INC. NON-GAAP FINANCIAL INFORMATION (CONTINUED) (UNAUDITED)

#### Free Cash Flow

For purposes of its internal liquidity assessments, the Company considers free cash flow, which is defined as cash flow from operating activities reduced by purchases of property and equipment and net cash outflow from loan receivables. Free cash flow is commonly used by investors as a measure of cash generated by business operations that will be used to repay scheduled debt maturities and can be used to invest in future growth through new business development activities or acquisitions, repurchase stock, pay cash dividends or repay debt obligations prior to their maturities. These metrics can also be used to evaluate the Company's ability to generate cash flow from business operations and the impact that this cash flow has on the Company's liquidity. However, free cash flow has limitations as an analytical tool and should not be considered in isolation or as a substitute for cash flow from operating activities, including discontinued operations, or other income statement data prepared in accordance with GAAP. The following table reconciles "net cash flow from operating activities" to "free cash flow" (in thousands):

		Trailing Twelve Months Ended March 31,		
	2016	2015		
Cash flow from operating activities	\$ 90,395	\$ 99,916		
Cash flow from investing activities:				
Loan receivables	(6,735)	69		
Purchases of property and equipment	(23,030)	(22,666)		
Free cash flow	\$ 60,630	\$ 77,319		

#### **Constant Currency**

The Company's reporting currency is the U.S. dollar. However, certain performance metrics discussed in this report are presented on a "constant currency" basis, which may be considered a non-GAAP measurement of financial performance. The Company's management uses constant currency results to evaluate operating results of business operations in Latin America, which are primarily transacted in local currencies. Constant currency results reported herein are calculated by translating certain balance sheet and income statement items denominated in local currencies using the exchange rate from the prior-year comparable period, as opposed to the current comparable period, in order to exclude the effects of foreign currency rate fluctuations for purposes of evaluating period-over-period comparisons. Business operations in Mexico and Guatemala are transacted in Mexican pesos and Guatemalan quetzales, respectively. As the Company acquired the Guatemala stores on December 31, 2015, there are no prior year comparisons and current year results were translated at an average exchange rate of 7.7 Guatemalan quetzales / U.S. dollar. The Company also has operations in El Salvador where the reporting and functional currency is the U.S. dollar.

The following table provides exchange rates for the Mexican peso for the current and prior year periods:

	Marc	March 31,		
	2016	2015	Decrease	
Mexican peso / U.S. dollar exchange rate:				
End-of-period	17.4	15.2	(14)%	
Three months ended	18.0	14.9	(21)%	

For further information, please contact:

Gar Jackson Global IR Group Phone: (949) 873-2789

Email: gar@globalirgroup.com

Doug Orr, Executive Vice President and Chief Financial Officer Phone: (817) 505-3199

Email: investorrelations@firstcash.com

Website: www.firstcash.com





#### For Immediate Release

First Cash Financial Services and Cash America International to Combine in Merger of Equals to Create Leading Operator of Retail Pawn Stores in the United States and Latin America

Combined Company to Have Experienced Management Team and a Strong Platform for Growth and Value Creation

Financial Strength to Enhance Ability to Expand in Growing Latin American Market and to Support Capital Returns to Shareholders

Combined Company Expected to Pay Annual Cash Dividend of \$0.76 Per Share

Transaction Expected to Be Significantly Accretive to Free Cash Flow and Earnings Per Share

Increased Scale Expected to Result in \$50 Million in Annual Run-Rate Synergies

First Cash and Cash America to Host Joint Conference Call and Webcast at 8:00 a.m. ET Today

ARLINGTON, Texas and FORT WORTH, Texas – April 28, 2016 – First Cash Financial Services, Inc. (NASDAQ: FCFS), a leading international operator of retail pawn stores in Latin America and the United States, and Cash America International, Inc. (NYSE: CSH), a leading operator of retail pawn stores in the United States, today announced that they have entered into a definitive merger agreement under which the two companies will combine in a tax free, all-stock transaction. The pro-forma market value of equity of the transaction is valued at approximately \$2.4 billion, based on the current shares outstanding and the closing stock price on April 27, 2016 for both companies.

The combined company, to be named FirstCash, will have one of the largest retail pawn store footprints in Latin America and the United States, with over 2,000 locations across four countries. The robust cash flows and financial strength of the merged companies will allow for greater capital returns to shareholders in the form of increased cash dividends and further stock buybacks as well as for continued expansion in Latin America.

"This is a transformational combination that creates compelling growth and value creation opportunities for both companies' stakeholders," said Rick Wessel, Chairman and Chief Executive Officer of First Cash. "The increased scale resulting from this combination will enable us to serve more consumers in more markets than ever before. We will also benefit from significant run-rate synergies and robust cash flows that will enhance our ability to pursue expansion plans in the Latin American region, which we expect to be our primary store growth vehicle," Wessel concluded.

"In addition to combining two complementary businesses, our merger with First Cash brings together two organizations with a shared commitment to providing attractive products, services and solutions for under-banked and value-conscious consumers," said Brent Stuart, Cash America President and Chief Executive Officer. "All of us at Cash America are thrilled to partner with First Cash as we enter into this new chapter for our company that we believe will drive value for our shareholders and the customers we serve," Stuart concluded.

Dan Feehan, Executive Chairman of Cash America, said, "Both companies have strong brands, broad market presence and teams of talented people, which the combined company will build on to capture the significant upside this partnership creates. This is an exciting opportunity to re-define leadership in our industry."

#### FirstCash: A Strong Platform with Experienced Management; Well Positioned for Growth and Value Creation

- **Proven Leadership Team:** FirstCash will be led by a proven leadership team that reflects the strengths and capabilities of both companies, including a successful integration track record involving nearly 450 store acquisitions since 2013. Mr. Feehan will serve as Non-Executive Chairman, Mr. Wessel as Vice Chairman and Chief Executive Officer, and Mr. Stuart as President and Chief Operating Officer. Doug Orr, Executive Vice President and Chief Financial Officer of First Cash, will serve as Executive Vice President and Chief Financial Officer of FirstCash. The combined company's board of directors will be comprised of seven directors, three of whom will be designated by First Cash, three by Cash America and a former First Cash director endorsed by Cash America.
- Scale and Geographic Reach: The combined company will have operations in four countries, including almost 1,200 stores in the United States, and 936 Latin American locations that will represent 45% of FirstCash's stores. The majority of new store growth is expected to be in Latin American markets. On a pro forma basis, FirstCash would have first quarter 2016 LTM revenues of approximately \$1.75 billion. Pawn operations will continue to be the primary focus of the combined company, with 94% of the combined company's expected revenue mix coming from pawn-related merchandise sales and pawn service fees.
- **Significant Run-Rate Synergies:** The increased scale afforded by the combination is expected to generate approximately \$50 million of annual run-rate synergies within the first 24 months after the closing of the transaction, primarily from efficiencies related to technology platforms, finance and reporting functions, and other administrative functions.
- **Significantly Accretive to Earnings**: Looking at standalone expectations, the transaction would be 10% accretive to First Cash's expected earnings per share in 2017 and 35% accretive to Cash America's expected 2017 earnings per share.
- Capital Returns to Shareholders: FirstCash intends to return capital to shareholders via quarterly cash dividend payments and stock buybacks. While subject to the approval of the combined company's board of directors, it is expected that the new company will pay an annual cash dividend of \$0.76 per share, paid quarterly, which is approximately 50% greater than First Cash's current dividend policy and approximately 100% greater than Cash America's current dividend policy.
- Strong Cash Flow and Financial Flexibility: The combined company's pro forma robust cash flows and balance sheet provide the financial strength to support continued expansion into Latin American markets in addition to a return of capital to shareholders through cash dividends and buybacks. FirstCash's strong credit profile is expected to lead to lower long-term financing costs.

#### **Terms and Additional Details**

Under the terms of the agreement, which was unanimously approved by the boards of directors of both companies, Cash America shareholders will receive a fixed exchange ratio of 0.84 First Cash shares for each Cash America share they own. Following the close of the transaction, First Cash shareholders will own approximately 58% of the combined company, and Cash America shareholders will own approximately 42%.

Following the closing of the transaction, FirstCash will be headquartered in Fort Worth, Texas.

Pending completion of the transaction, both companies expect to continue to pay quarterly cash dividends under each company's existing dividend policy and respective stock repurchase programs will be suspended.

#### **Approvals**

The transaction is expected to close in the second half of 2016, subject to the satisfaction of customary closing conditions, the expiration or termination of the applicable Hart-Scott-Rodino waiting period and approvals by the shareholders of both First Cash and Cash America.

#### Advisors

Credit Suisse is serving as lead financial advisor to First Cash and Comstock Capital & Advisory Group, LLC and Pi Capital International LLC also served as financial advisors to First Cash. Alston & Bird LLP is serving as legal counsel to First Cash. Jefferies LLC is serving as exclusive financial advisor to Cash America, and Hunton & Williams LLP is serving as legal counsel to Cash America.

#### **Conference Call and Webcast**

First Cash and Cash America will host a joint conference call and webcast today, April 28, at 8:00 a.m. ET (7:00 a.m. CT) to discuss the merger transaction as well as both companies' first quarter 2016 financial results, which were separately announced today.

The dial-in number is (212) 231-2930. Participants should dial in 10 minutes prior to the scheduled start time.

A link to the live Webcast of the conference call will be available on the investor relations section of each company's websites at www.cashamerica.com and www.firstcash.com.

A link to the webcast replay will be available shortly after the call concludes on the companies' investor relations websites. A replay may also be accessed for 72 hours by dialing toll-free: (800) 633-8284 or +1-402-977-9140 for international callers. The replay confirmation code is 21776991.

#### **About First Cash**

With over 1,270 retail and consumer lending locations in the U.S., Mexico, Guatemala and El Salvador, First Cash Financial Services, Inc. is a leading international operator of pawn stores. First Cash focuses on serving cash and credit constrained consumers through its retail pawn locations, which buy and sell a wide variety of jewelry, consumer electronics, power tools, household appliances, sporting goods, musical instruments and other merchandise, and make small consumer pawn loans secured by pledged personal property. Approximately 97% of the Company's revenues are from pawn operations.

First Cash is a component company in both the **Standard & Poor's SmallCap 600 Index**® and the **Russell 2000 Index**®. First Cash's common stock (ticker symbol "FCFS") is traded on the **NASDAQ Global Select Market**, which has the highest initial listing standards of any stock exchange in the world based on financial and liquidity requirements.

#### **About Cash America**

As of March 31, 2016, Cash America International, Inc. operated 892 total locations in the United States offering pawn lending and related services to consumers, which included the following:

- 819 lending locations in 20 states in the United States primarily under the names "Cash America Pawn," "SuperPawn," "Cash America Payday Advance," and "Cashland;" and
- 73 check cashing centers (all of which are unconsolidated franchised check cashing centers) operating in 12 states in the United States under the name "Mr. Payroll."

For additional information regarding Cash America and the services it provides, visit the Company's website located at: http://www.cashamerica.com or download the Cash America mobile app without cost from the App StoreSM and on Google Play<sup>TM</sup>.

App Store is a service mark of Apple Inc. and Google Play is a trademark of Google Inc.

#### **Forward Looking Statements**

This communication contains "forward-looking statements" (as defined in the Securities Litigation Reform Act of 1995) regarding, among other things, future events or the future financial performance of First Cash and Cash America. Words such as "anticipate," "expect," "project," "intend," "believe," "will," "estimates," "may," "could," "should" and words and terms of similar substance used in connection with any discussion of future plans, actions or events identify forward-looking statements. The closing of the proposed transaction is subject to the approval of the stockholders of First Cash and Cash America, regulatory approvals and other customary closing conditions. There is no assurance that such conditions will be met or that the proposed transaction will be consummated within the expected time frame, or at all. Forward-looking statements relating to the proposed transaction include, but are not limited to: statements about the benefits of the proposed transaction, including anticipated synergies and cost savings and future financial and operating results; future capital returns to stockholders of the combined company; First Cash's and Cash America's plans, objectives, expectations, projections and intentions; the expected timing of completion of the proposed transaction; and other statements relating to the transaction that are not historical facts. Forward-looking statements are based on information currently available to First Cash and Cash America and involve estimates, expectations and projections. Investors are cautioned that all such forward-looking statements are subject to risks and uncertainties, and important factors could cause actual events or results to differ materially from those indicated by such forward-looking statements. With respect to the proposed transaction, these risks, uncertainties and factors include, but are not limited to: the risk that First Cash or Cash America may be unable to obtain governmental and regulatory approvals required for the transaction, or that required gover

regulatory approvals may delay the transaction or result in the imposition of conditions that could reduce the anticipated benefits from the proposed transaction or cause the parties to abandon the proposed transaction; the risk that required stockholder approvals may not be obtained; the risks that condition(s) to closing of the transaction may not be satisfied; the length of time necessary to consummate the proposed transaction, which may be longer than anticipated for various reasons; the risk that the businesses will not be integrated successfully; the risk that the cost savings, synergies and growth from the proposed transaction may not be fully realized or may take longer to realize than expected; the diversion of management time on transaction-related issues; the risk that costs associated with the integration of the businesses are higher than anticipated; and litigation risks related to the transaction. With respect to the businesses of First Cash and/or Cash America, including if the proposed transaction is consummated, these risks, uncertainties and factors include, but are not limited to: the effect of future regulatory or legislative actions on the companies or the industries in which they operate and the effect of compliance with enforcement actions, orders or agreements issued by applicable regulators; the risk that the credit ratings of the combined company or its subsidiaries may be different from what the companies expect and/or risks related to the ability to obtain financing; economic and foreign exchange rate volatility, particularly in Latin American markets; adverse gold market or exchange rate fluctuations; increased competition from banks, credit unions, internet-based lenders, other short-term consumer lenders and other entities offering similar financial services as well as retail businesses that offer products and services offered by First Cash and Cash America; decrease in demand for First Cash's or Cash America's products and services; public perception of First Cash's and Cash America's business and business practices; changes in the general economic environment, or social or political conditions, that could affect the businesses; the potential impact of the announcement or consummation of the proposed transaction on relationships with customers, suppliers, competitors, management and other employees; risks related to any current or future litigation proceedings; the ability to attract new customers and retain existing customers in the manner anticipated; the ability to hire and retain key personnel; reliance on and integration of information technology systems; ability to protect intellectual property rights; impact of security breaches, cyber-attacks or fraudulent activity on First Cash's or Cash America's reputation; the risks associated with assumptions the parties make in connection with the parties' critical accounting estimates and legal proceedings; and the potential of international unrest, economic downturn or effects of currencies, tax assessments or tax positions taken, risks related to goodwill and other intangible asset impairment, tax adjustments, anticipated tax rates, benefit or retirement plan costs, or other regulatory compliance costs.

Additional information concerning other risk factors is also contained in First Cash's and Cash America's most recently filed Annual Reports on Form 10-K, subsequent Quarterly Reports on Form 10-Q, Current Reports on Form 8-K, and other Securities and Exchange Commission ("SEC") filings.

Many of these risks, uncertainties and assumptions are beyond First Cash's or Cash America's ability to control or predict. Because of these risks, uncertainties and assumptions, you should not place undue reliance on these forward-looking statements. Furthermore, forward-looking statements speak only as of the information currently available to the parties on the date they are made, and neither First Cash nor Cash America undertakes any obligation to update publicly or revise any forward-looking statements to reflect events or circumstances that may arise after the date of this communication. Neither First Cash nor Cash America gives any assurance (1) that either First Cash or Cash America will achieve its expectations, or (2) concerning any result or the timing thereof. All subsequent written and oral forward-looking statements concerning First Cash, Cash America, the proposed transaction, the combined company or other matters and attributable to First Cash or Cash America or any person acting on their behalf are expressly qualified in their entirety by the cautionary statements above.

#### Additional Information and Where to Find It

This communication is for informational purposes only and does not constitute an offer to sell or the solicitation of an offer to buy any securities or a solicitation of any vote or approval with respect to the proposed transaction between First Cash and Cash America or otherwise, nor shall there be any sale, issuance or transfer of securities in any jurisdiction in contravention of applicable law. No offer of securities shall be made except by means of a prospectus meeting the requirements of Section 10 of the Securities Act of 1933, as amended. The proposed transaction between First Cash and Cash America will be submitted to the respective stockholders of First Cash and Cash America for their consideration. First Cash will file with the SEC a registration statement on Form S-4 that will include a joint proxy statement of First Cash America that also constitutes a prospectus of First Cash. First Cash and Cash America will deliver the joint proxy statement/prospectus to their respective stockholders as required by applicable law. First Cash and Cash America also plan to file other documents with the SEC regarding the proposed transaction. This communication is not a substitute for any prospectus, proxy statement or any other document which First Cash or Cash America may file with the SEC in connection with the proposed transaction. INVESTORS AND SECURITY HOLDERS OF FIRST CASH AND CASH AMERICA ARE URGED TO READ THE JOINT PROXY STATEMENT/PROSPECTUS AND ANY OTHER RELEVANT DOCUMENTS THAT WILL BE FILED WITH THE SEC CAREFULLY AND IN THEIR ENTIRETY WHEN THEY BECOME AVAILABLE BECAUSE THEY WILL CONTAIN IMPORTANT INFORMATION ABOUT FIRST CASH, CASH AMERICA, THE PROPOSED TRANSACTION AND RELATED MATTERS. Investors and stockholders will be able to obtain free copies of the joint proxy statement/prospectus and other documents containing important information about First Cash and Cash America, once such documents are filed with the SEC, through the website maintained by the SEC at www.sec.gov. First Cash and Cash America make

#### Participants in the Merger Solicitation

First Cash, Cash America, and certain of their respective directors, executive officers and other members of management and employees may be deemed to be participants in the solicitation of proxies from the stockholders of First Cash and Cash America in connection with the proposed transaction. Information about the directors and executive officers of First Cash is set forth in its proxy statement for its 2015 annual meeting of stockholders, which was filed with the SEC on April 30, 2015. Information about the directors of Cash America is set forth in its proxy statement for its 2016 annual meeting of shareholders, which was filed with the SEC on April 7, 2016, and information about the executive officers of Cash America is set forth in Cash America's Annual Report on Form 10-K, which was filed with the SEC on February 26, 2016. These documents can be obtained free of charge from the sources indicated above. Other information regarding those persons who are, under the rules of the SEC, participants in the proxy solicitation and a description of their direct and indirect interests, by security holdings or otherwise, will be contained in the joint proxy statement/prospectus and other relevant materials to be filed with the SEC when they become available.

#### First Cash Contacts:

Investors
Gar Jackson
Global IR Group
(949) 873-2789
gar@globalirgroup.com

Doug Orr, Executive Vice President and Chief Financial Officer (817) 505-3199 investorrelations@firstcash.com

Media Dan Katcher / Barrett Golden Joele Frank Wilkinson Brimmer Katcher (212) 355-4449

#### **Cash America Contacts:**

Investors L. Dee Littrell 817-570-1661 Direct dlittrell@cashamerica.com

Media Yolanda Walker 817-333-1973 Direct ywalker@cashamerica.com





### **Merger of Equals**

Creating a leading operator of retail pawn stores in the United States and Latin America

April 28, 2016

### Forward looking statements

This presentation contains "forward-looking statements" (as defined in the Securities Litigation Reform Act of 1995) regarding, among other things, future events or the future financial performance of First Cash and Cash America. Words such as "anticipate," "expect," "project," "intend," "believe," "will," "estimates," "may," "could," "should" and words and terms of similar substance used in connection with any discussion of future plans, actions or events identify forward-looking statements. The closing of the proposed transaction is subject to the approval of the stockholders of First Cash and Cash America, regulatory approvals and other customary closing conditions. There is no assurance that such conditions will be met or that the proposed transaction will be consummated within the expected time frame, or at all. Forward-looking statements relating to the proposed transaction include, but are not limited to: statements about the benefits of the proposed transaction, including anticipated synergies and cost savings and future financial and operating results; future capital returns to stockholders of the combined company; First Cash's and Cash America's plans, objectives, expectations, projections and intentions; the expected timing of completion of the proposed transaction; and other statements relating to the transaction that are not historical facts. Forward-looking statements are based on information currently available to First Cash and Cash America and involve estimates, expectations and projections. Investors are cautioned that all such forward-looking statements are subject to risks and uncertainties, and important factors could cause actual events or results to differ materially from those indicated by such forward-looking statements. With respect to the proposed transaction, these risks, uncertainties and factors include, but are not limited to: the risk that First Cash or Cash America may be unable to obtain governmental and regulatory approvals required for the transaction, or that required governmental and regulatory approvals may delay the transaction or result in the imposition of conditions that could reduce the anticipated benefits from the proposed transaction or cause the parties to abandon the proposed transaction; the risk that required stockholder approvals may not be obtained; the risks that condition(s) to closing of the transaction may not be satisfied; the length of time necessary to consummate the proposed transaction, which may be longer than anticipated for various reasons; the risk that the businesses will not be integrated successfully; the risk that the cost savings, synergies and growth from the proposed transaction may not be fully realized or may take longer to realize than expected; the diversion of management time on transaction-related issues; the risk that costs associated with the integration of the businesses are higher than anticipated; and litigation risks related to the transaction. With respect to the businesses of First Cash and/or Cash America, including if the proposed transaction is consummated, these risks, uncertainties and factors include, but are not limited to: the effect of future regulatory or legislative actions on the companies or the industries in which they operate and the effect of compliance with enforcement actions, orders or agreements issued by applicable regulators; the risk that the credit ratings of the combined company or its subsidiaries may be different from what the companies expect and/or risks related to the ability to obtain financing; economic and foreign exchange rate volatility, particularly in Latin American markets; adverse gold market or exchange rate fluctuations; increased competition from banks, credit unions, internet-based lenders, other short-term consumer lenders and other entities offering similar financial services as well as retail businesses that offer products and services offered by First Cash and Cash America; decrease in demand for First Cash's or Cash America's products and services; public perception of First Cash's and Cash America's business and business practices; changes in the general economic environment, or social or political conditions, that could affect the businesses; the potential impact of the announcement or consummation of the proposed transaction on relationships with customers, suppliers, competitors, management and other employees; risks related to any current or future litigation proceedings; the ability to attract new customers and retain existing customers in the manner anticipated; the ability to hire and retain key personnel; reliance on and integration of information technology systems; ability to protect intellectual property rights; impact of security breaches, cyber-attacks or fraudulent activity on First Cash's or Cash America's reputation; the risks associated with assumptions the parties make in connection with the parties' critical accounting estimates and legal proceedings; and the potential of international unrest, economic downturn or effects of currencies, tax assessments or tax positions taken, risks related to goodwill and other intangible asset impairment, tax adjustments, anticipated tax rates, benefit or retirement plan costs, or other regulatory compliance costs.

Additional information concerning other risk factors is also contained in First Cash's and Cash America's most recently filed Annual Reports on Form 10-K, subsequent Quarterly Reports on Form 10-Q. Current Reports on Form 8-K, and other Securities and Exchange Commission ("SEC") filings.

Many of these risks, uncertainties and assumptions are beyond First Cash's or Cash America's ability to control or predict. Because of these risks, uncertainties and assumptions, you should not place undue reliance on these forward-looking statements. Furthermore, forward-looking statements speak only as of the information currently available to the parties on the date they are made, and neither First Cash nor Cash America undertakes any obligation to update publicly or revise any forward-looking statements to reflect events or circumstances that may arise after the date of this presentation. Neither First Cash nor Cash America gives any assurance (1) that either First Cash or Cash America will achieve its expectations, or (2) concerning any result or the timing thereof. All subsequent written and oral forward-looking statements concerning First Cash, Cash America, the proposed transaction, the combined company or other matters and attributable to First Cash or Cash America or any person acting on their behalf are expressly qualified in their entirety by the cautionary statements above.







#### Additional information and where to find it

This presentation is for informational purposes only and does not constitute an offer to sell or the solicitation of an offer to buy any securities or a solicitation of any vote or approval with respect to the proposed transaction between First Cash and Cash America or otherwise, nor shall there be any sale, issuance or transfer of securities in any jurisdiction in contravention of applicable law. No offer of securities shall be made except by means of a prospectus meeting the requirements of Section 10 of the Securities Act of 1933, as amended. The proposed transaction between First Cash and Cash America will be submitted to the respective stockholders of First Cash and Cash America for their consideration. First Cash will file with the SEC a registration statement on Form S-4 that will include a joint proxy statement of First Cash and Cash America that also constitutes a prospectus of First Cash. First Cash and Cash America will deliver the joint proxy statement/prospectus to their respective stockholders as required by applicable law. First Cash and Cash America also plan to file other documents with the SEC regarding the proposed transaction. This presentation is not a substitute for any prospectus, proxy statement or any other document which First Cash america may file with the SEC in connection with the proposed transaction. INVESTORS AND SECURITY HOLDERS OF FIRST CASH AND CASH AMERICA ARE URGED TO READ THE JOINT PROXY STATEMENT/PROSPECTUS AND ANY OTHER RELEVANT DOCUMENTS THAT WILL BE FILED WITH THE SEC CAREFULLY AND IN THEIR ENTIRETY WHEN THEY BECOME AVAILABLE BECAUSE THEY WILL CONTAIN IMPORTANT INFORMATION ABOUT FIRST CASH, CASH AMERICA, THE PROPOSED TRANSACTION AND RELATED MATTERS. Investors and stockholders will be able to obtain free copies of the joint proxy statement/prospectus and other documents containing important information about First Cash and Cash America, once such documents are filed with the SEC, through the website maintained by the SEC at www.sec.gov. First Cash and Cash America make a

#### Participants in the Merger Solicitation

First Cash, Cash America, and certain of their respective directors, executive officers and other members of management and employees may be deemed to be participants in the solicitation of proxies from the stockholders of First Cash and Cash America in connection with the proposed transaction. Information about the directors and executive officers of First Cash is set forth in its proxy statement for its 2015 annual meeting of stockholders, which was filed with the SEC on April 30, 2015. Information about the directors of Cash America is set forth in its proxy statement for its 2016 annual meeting of shareholders, which was filed with the SEC on April 7, 2016, and information about the executive officers of Cash America is set forth in Cash America's Annual Report on Form 10-K, which was filed with the SEC on February 26, 2016. These documents can be obtained free of charge from the sources indicated above. Other information regarding those persons who are, under the rules of the SEC, participants in the proxy solicitation and a description of their direct and indirect interests, by security holdings or otherwise, will be contained in the joint proxy statement/prospectus and other relevant materials to be filed with the SEC when they become available.

#### Regulation G

This presentation includes certain financial information that does not conform to generally accepted accounting principles (GAAP). Management of the companies believe that an analysis of this data is meaningful to investors because it provides insight with respect to comparisons of the ongoing operating results of the companies. These measures should not be viewed as an alternative to GAAP measures of performance. Furthermore, these measures may not be consistent with similar measures provided by other companies. This data should be read in conjunction with the respective companies most recently filed Annual Reports on Form 10-K, Quarterly Reports on Form 10-Q and Current Reports on Form 8-K. These reports are available on our respective websites. Reconciliations of non-GAAP measures to GAAP measures are also included with this presentation.







### 2016 Q1 financial results



- Diluted earnings per share(1) were \$0.47 for 2016 Q1, which includes non-recurring acquisition expenses of \$0.01 per share. Excluding these expenses, adjusted diluted earnings per share(1) were \$0.48 compared to \$0.59 in the prior-year period
- Adjusted EBITDA(2) for 2016 Q1 totaled \$29.2 million and net income was \$13.2 million
- Total 2016 Q1 revenue increased 14% on a constant currency basis to \$183 million, reflecting 18% constant currency growth in core pawn revenues partially offset by expected declines in total non-core revenues
- Core pawn revenues in Latin America increased 31% on a currency-adjusted basis and represented 58% of total core revenues
- Consolidated core same-store revenue increased 3% for the current quarter, driven by same-store core pawn revenue growth in Latin America of 8%
- Pawn receivables, a leading indicator of future revenue growth, increased by 37% in Latin America, 2% in the U.S. and 19% in total compared to the prior-year period on a constant currency basis
- The Company is raising its fiscal full-year 2016 guidance for earnings to be in the range of \$2.25 to \$2.45 per diluted share. This is \$0.05 in the range of \$2.25 to \$2.45 per diluted share. This is \$0.05 in the range of \$2.25 to \$2.45 per diluted share. This is \$0.05 in the range of \$2.25 to \$2.45 per diluted share. This is \$0.05 in the range of \$2.25 to \$2.45 per diluted share. This is \$0.05 in the range of \$2.25 to \$2.45 per diluted share. This is \$0.05 in the range of \$2.25 to \$2.45 per diluted share. This is \$0.05 in the range of \$2.25 to \$2.45 per diluted share. This is \$0.05 in the range of \$2.25 to \$2.45 per diluted share. This is \$0.05 in the range of \$2.25 to \$2.45 per diluted share. This is \$0.05 in the range of \$2.25 to \$2.45 per diluted share. This is \$0.05 in the range of \$2.25 to \$2.45 per diluted share. This is \$0.05 in the range of \$2.25 to \$2.45 per diluted share. This is \$0.05 in the range of \$2.25 to \$2.45 per diluted share. This is \$0.05 in the range of \$2.25 to \$2.45 per diluted share. This is \$0.05 in the range of \$2.25 to \$2.45 per diluted share. This is \$0.05 in the range of \$2.25 to \$2.45 per diluted share. This is \$0.05 in the range of \$2.25 to \$2.45 per diluted share. This is \$0.05 in the range of \$2.25 to \$2.45 per diluted share. This is \$0.05 in the range of \$2.25 to \$2.45 per diluted share. This is \$0.05 in the range of \$2.25 to \$2.45 per diluted share. This is \$0.05 in the range of \$2.25 to \$2.45 per diluted share. This is \$0.05 in the range of \$2.25 to \$2.45 per diluted share. This is \$0.05 in the range of \$2.25 to \$2.45 per diluted share. This is \$0.05 in the range of \$2.25 to \$2.45 per diluted share. This is \$2.25 perabove its previously announced range of \$2.20 to \$2.40 per diluted share



- 2016 Q1 earnings per share<sup>(3)</sup> was \$0.42, compared to \$0.27 for the prior-year first quarter
- Adjusted EBITDA(4) for 2016 Q1 totaled \$33.3 million and net income was \$10.6 million
- Total revenue in 2016 Q1 was \$277 million, representing an increase of \$5 million or 2%, compared to the prior-year first qurter
  - Same-store pawn net revenue, excluding net revenue from commercial disposition activities and net revenue from consumer loans, increased 3.9% from the prior-year first quarter
- $Average\ pawn\ receivables\ outstanding\ increased\ \$2\ million\ or\ 1\%,\ compared\ to\ the\ prior-year\ first\ quarter,\ primarily\ due\ to\ higher\ average\ pawn\ receivables\ outstanding\ increased\ \$2\ million\ or\ 1\%,\ compared\ to\ the\ prior-year\ first\ quarter,\ primarily\ due\ to\ higher\ average\ pawn\ receivables\ outstanding\ pawn\ receivables\ pawn\ receivables\ outstanding\ pawn\ receivables\ pawn$ pawn receivables in same-store pawn locations, which finished 2016 Q1 up 1.2%
- The Company is raising its previously reported expectations for its fiscal year 2016 adjusted EBITDA and EPS with an anticipated range of between \$125 to \$133 million, which will generate between \$1.30 and \$1.50 in earnings per share



FY 2016 guidance for both FCFS and CSH does not consider the effects of the contemplated transaction.

Based on FCFS's dultred weighted average shares outstanding of 28.241mm as of 3/31/2016. Non-GAAP measure; see appendix. FCFS's adjusted EBITDA denotes earnings before depreciation, amortization, interest, provision or benefit for income taxes, and certain non-recurring charges. Non-GAAP measure; see appendix

(4)

Based on CSH's diluted weighted average shares outstanding of 25.122mmas of 3/31/2016. CSH's adjusted BBITDA denotes earnings before depreciation, amortization, interest, provision for income taxes, loss on early estinguishment of debt, gain on disposition of equity securities and certain other charges. Non-GAAP measure; see appendix.



## **Transaction overview**

First Cash Financial Services and Cash America International announce a merger of equals		
Transaction structure	<ul> <li>100% stock-for-stock</li> <li>Tax-free transaction</li> </ul>	
Fixed exchange ratio	■ 0.840x FCFS shares for each CSH share	
Pro forma market cap.	■ Approximately \$2.4 billion as of 4/27/2016	
Pro forma ownership	■ 58% FCFS; 42% CSH	
Board composition	<ul> <li>FCFS to appoint three directors</li> <li>CSH to appoint three directors</li> <li>A former FCFS director endorsed by Cash America</li> </ul>	
Leadership	<ul> <li>Dan Feehan: Chairman</li> <li>Rick Wessel: CEO and Vice Chairman</li> <li>Brent Stuart: President and COO</li> <li>Doug Orr: CFO</li> </ul>	
<b>Expected synergies</b>	■ ~\$50mm annual run rate synergies expected to be largely phased-in within the first 24 months	
Expected dividend	<ul> <li>Expected annual dividend per share of \$0.76 represents ~50% increase to FCFS and ~100% to CSH</li> <li>The combined company expects to maintain a dividend policy that optimizes long term total return to shareholders</li> </ul>	
Company name and headquarters	<ul> <li>Merged company will be renamed FirstCash, Inc.</li> <li>Headquartered at existing CSH headquarters in Fort Worth, Texas</li> </ul>	
Closing	<ul> <li>Expected in the second half of 2016</li> <li>Approvals: Hart-Scott-Rodino Act, FCFS shareholders, CSH shareholders</li> </ul>	







#### A strong platform with premier, proven management team

#### Well positioned for greater success and value creation than either company could achieve on its own

#### Compelling strategic benefits

- Enhanced scale and geographic reach: creates leading operator of retail pawn stores in the United States and Latin America with operations in four countries and over 2,000 stores
- Strong cash flow and financial flexibility
  - Financial strength to enhance expansion plans in growing Latin American market and to support capital returns to shareholders
  - Leverage neutral transaction where synergies will significantly improve the credit profile of the business
- Proven leadership team with successful integration track record

#### Compelling financial benefits

- Significantly accretive transaction to both companies driving:
  - \$279mm LTM 1Q'16 adjusted EBITDA(1) for the combined entity
  - 2017E EPS(2) accretion of +10% to First Cash and +35% to Cash America
  - \$0.76 expected annual dividend per share represents ~50% increase for First Cash and ~100% increase for Cash America shareholders
- ~\$50mm annual run rate cost synergies expected to be largely phased-in within the first 24

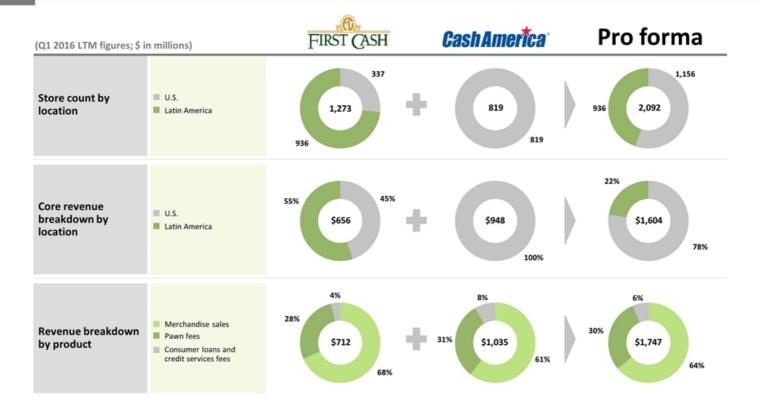


Considers ~\$35mm of run-rate operating cost synergies. Based on pro forma diluted weighted average shares outsta





# Natural partners with scale in complementary geographies and business lines



6





#### **Powerful financial combination**

(Q1 2016 LTM figures; \$ in millions)	FIRST CASH	<b>CashAmerica</b> *	Pro forma
Revenue	\$712	\$1,035	\$1,747
Adjusted EBITDA	\$129 <sup>(1)</sup>	\$115 <sup>(2)</sup>	\$279 <sup>(3)</sup>
Net income	\$57	\$30	\$120 <sup>(4)</sup>
Pawn receivables	\$127	\$211	\$338
Total debt / adjusted EBITDA	1.9x	1.6x	1.5x <sup>(3)</sup>
Market cap. (4/27/16)	\$1.4bn	\$1.0bn	\$2.4bn



FCFS's adjusted EBITDA denotes earnings before depreciation, amorbization, interest, provision or benefit for income taxes, and certain non-recurring charges. Non-GAAP measure; see appendix.



CSH's adjusted EBITDA denotes earnings before depreciation, amortization, interest, provision or benefit for income taxes, foreign currency transaction gains or losses, loss on early extinguishment of debt, gain on disposition of equity securities and certain other charges. Non-GAAP measure; see appendix. Considers "\$35mm of run-rate operating cost synergies. Considers "\$50mm of run-rate cost synergies.



# Estimated synergies and integration costs

	Estimated amounts	Timing	Adjusted EBITDA	Pre-tax earnings
Annual operating cost synergies	<ul> <li>~\$35 million, primarily from technology, finance and other administrative synergies</li> <li>No contemplated store closings</li> </ul>	<ul> <li>80% of synergies expected to be phased-in within the first 24 months</li> </ul>		
Annual depreciation savings	~\$15 million, primarily from technology platform synergies	■ Immediate		
One-time integration costs	■ ~\$28 million	Over 3 years		
			+~\$35mm	+~\$50mm

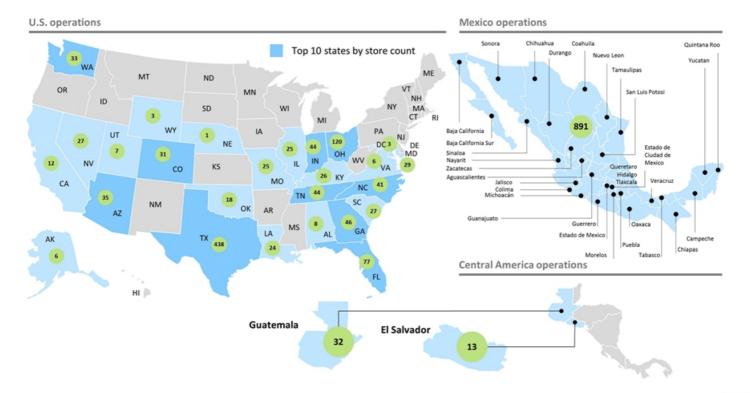






#### **Enhanced scale with limited overlap**

- Combined entity will have over 2,000 stores
  - 1,156 stores across 26 states in the U.S. with 936 stores in Latin America









#### Ongoing growth strategy

#### Latin America will be the primary store growth vehicle - significant untapped potential in the region

## Latin America growth strategy

- Confident that full-service pawn model can be replicated in other markets
- Substantial infrastructure in place to accomplish new acquisitions and de novo expansion
- Significant runway for store openings and strategic acquisitions in Mexico
- Looking strategically for additional expansion acquisition opportunities in other markets
- Sufficient Latin American cash flow to fund +60 de novo stores per year

# U.S. growth strategy

- Continued focus on growth in selected markets with favorable demographics
- U.S. growth will be driven by smaller opportunistic acquisitions









# Significant franchise and shareholder value

1 Creation of leading operator of retail pawn stores with over 2,000 stores in the United States and Latin America
Financial strength to enhance expansion plans in Latin America and to support capital returns to shareholders
\$279mm LTM 1Q'16 adjusted EBITDA <sup>(1)</sup> for the combined entity; \$129mm for FCFS and \$115mm for CSH
4 2017E EPS <sup>(2)</sup> accretion of +10% to First Cash and +35% to Cash America
\$0.76 expected annual dividend per share; ~50% increase for FCFS and ~100% increase for CSH shareholders
6 Leverage neutral transaction where synergies will significantly improve the credit profile of the combined company
7 Merger combines the most experienced leadership in the industry focused on execution and shareholder value




Considers "\$35mm of run-rate operating cost synergies.

Record on two forms diluted weighted average charge outstanding of 48 6mm; considers "\$50mm of run-rate cost superal."







# Appendix



## Adjusted net income and adjusted earnings per share

First Cash Financial Services, Inc.

	Three months ended March 31,			
		2016		2015
(\$ in thousands, except per share data)	\$	Per diluted share	\$	Per diluted share
Net income	\$13,174	\$0.47	\$16,788	\$0.59
Adjustments, net of tax:				
Non-recurring restructuring expenses related to U.S. consumer loan operations	-	- 1	90	-
Non-recurring store acquisition expenses	260	0.01	46	-
Adjusted net income	\$13,434	\$0.48	\$16,924	\$0.59

13







## **Adjusted EBITDA**

First Cash Financial Services, Inc.

	Three months ended March 31,	Trailing twelve months ended March 31,
(\$ in thousands)	2016	2016
Net income	\$13,174	\$57,096
Provision for income taxes	6,487	25,857
Depreciation and amortization <sup>(1)</sup>	4,937	17,925
Interest expense	4,460	17,327
Interest income	(274)	(1,496)
EBITDA	\$28,784	\$116,709
Adjustments:		
Non-recurring restructuring expenses related to U.S. consumer loan operations	-	8,749
Non-recurring store acquisition expenses	400	3,210
Adjusted EBITDA	\$29,184	\$128,668







#### Adjusted earnings and adjusted earnings per share

Cash America International, Inc.

_		Three months end	ed March 31,	
	2	2016	2	2015
(\$ in thousands, except per share data)	\$	Per diluted share	\$	Per diluted share
Net income and diluted net income per share	\$10,633	\$0.42	\$7,845	\$0.27
Adjustments, net of tax:				
Loss on early extinguishment of debt	7	-	-	-
Gain on disposition of equity securities	(75)	-	(81)	-
Reorganization expenses	-	-	537	0.02
Adjusted net income and adjusted diluted net income per share	\$10,565	\$0.42	\$8,301	\$0.29
Other adjustments, net of tax:				
Intangible asset amortization	\$968	\$0.04	\$1,029	\$0.04
Non-cash equity-based compensation	1,117	0.04	1,006	0.03
Foreign currency transaction gain	_	_	(25)	-
Adjusted earnings and adjusted earnings per share	\$12,650	\$0.50	\$10,311	\$0.36







# **Adjusted EBITDA**

#### Cash America International, Inc.

	Three months ended March 31,	Trailing twelve months ended March 31,	
(\$ in thousands)	2016	2016	
Net income	\$10,633	\$30,354	
Provision for income taxes	5,322	15,888	
Gain on disposition of equity securities	(117)	(1,679)	
Loss on early extinguishment of debt	11	618	
Foreign currency transaction loss (gain)	_	7	
Interest expense, net	3,899	14,614	
Depreciation and amortization	13,505	55,237	
Adjustments:			
Reorganization expenses	-	-	
Loss on divestitures	-	-	
2013 Litigation Settlement	-	-	
Adjusted EBITDA	\$33,253	\$115,039	





